


## **3G-RC1**

## 1 LIGHT MADISON TRIM & TRIMLESS

New construction housing with IC housing option available
Trim fixture designed to conceal internal hardware
Trimless fixture features a proprietary aluminum mudding flange
Machined aluminum double gimbals. Adjustable and lockable
Regressed LED source for enhanced glare control
Lumen range up to 4000lm (80+, 90+, and 97+ CRI options)
1% dimming standard with several integral driver options



PROJECT:	TYPE:			
CATALOG#:	DATE:		QTY:	

CAT. NO	LUMEN OUTPUT	CRI	COLOR TEMP	BEAM ANGLE	VOLTAGE
3G-RC1	<b>10 -</b> 1000 LUMENS	<b>\$80 -</b> 80+ CRI <sup>1</sup>	<b>27K -</b> 2700K	10D - 10° 2	<b>UNV -</b> 120/277V
	<b>15 -</b> 1500 LUMENS	<b>H90 -</b> 90+ CRI	<b>30K -</b> 3000K	<b>20D -</b> 20°	<b>120 -</b> 120V
	<b>22 -</b> 2200 LUMENS	<b>H97 -</b> 97+ CRI <sup>1</sup>	<b>35K -</b> 3500K	<b>40D -</b> 40°	<b>347 -</b> 347V <sup>3</sup>
	<b>30 -</b> 3000 LUMENS		<b>40K -</b> 4000K	<b>60D -</b> 60°	
	<b>40 -</b> 4000 LUMENS			<b>90D -</b> 90° *	
				*90D reflector supplied standard with lens	

DRIVER	FLANGE TYPE	GIMBAL FINISH	HOUSING INTERIOR
<b>DIM</b> - 0-10V (100-1%)	WT - WHITE TRIM	NG - NATURAL ALUMINUM	BK - BLACK (STANDARD)
LE - PHASE DIM 4 (TRIAC/ELV, 100-1%)	ST - SILVER TRIM BT - BLACK TRIM	BG - BLACK GIMBAL WG - WHITE GIMBAL	WH - WHITE CF - CUSTOM
D01 - 0-10V (100-0.1%) DALI - DALI (100-1%) <sup>5</sup>	CT - CUSTOM  XTR - TRIMLESS (MUD-IN DRYWALL)	WG - WHITE GIMBAL	CF - COSTOM
DHL2 - LUTRON HI-LUME (1% ECOSYSTEM)	THE THE PERSON WILLS		
<b>DMX -</b> DMX (100-0%)			

HOUSING TYPE	OPTIONS
NC - NEW CONSTRUCTION (NON-IC)	HXB - BLACK HEXCELL LOUVER
IC - IC HOUSING 6	LS - LINEAR SPREAD LENS
	PM - PRISMATIC LENS
	SF - SOFTENING LENS
	STB - BLACK SNOOT
	STN - NATURAL SNOOT
	STW - WHITE SNOOT
	CP - CHICAGO PLENUM
	BH - C-CHANNEL BAR HANGERS
	EMR - EMERGENCY BATTERY (REMOTE)
	Maximum 3 optical accessories. See optical accessories page for more options

- $\textbf{1} \quad \text{S80 not available in 27K. H97 available in 30K and 35K as standard and available up to 3000 lm}$
- 2 10D reflector available up to 2200lm
- 3 347 available in "DIM" 0-10V only (100-1%)
- 4 Phase dimming options available in 120V only
- 5 DALI-2 (Type 6) provided as standard. Please consult factory for DALI (Type 8) options
- 6 IC Housing available up to 2200lm
- 7 Emergency battery installed remotely by others. Not accessible through the inside of the fixture

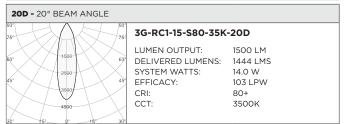
# **3G-RC1**1 LIGHT MADISON - TRIM & TRIMLESS

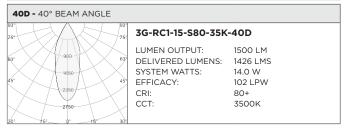
## BASED ON 20° BEAM ANGLE AND 3500K SOURCE

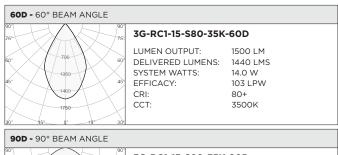
	80+ CRI		90+ CRI			97+ CRI			
LUMEN OUTPUT	DELIVERED LUMENS	SYSTEM WATTS	EFFICACY (LPW)	DELIVERED LUMENS	SYSTEM WATTS	EFFICACY (LPW)	DELIVERED LUMENS	SYSTEM WATTS	EFFICACY (LPW)
1000LMs	1080	10.3	105	951	10.3	92	886	10.3	86
1500LMs	1444	14.0	103	1271	14.0	91	1184	14.0	85
2200LMs	2089	22.0	95	1838	22.0	84	1713	22.0	78
3000LMs	2815	31.3	90	2477	31.3	79	2308	31.3	74
4000LMs	3958	43.0	92	3483	43.0	81	N/A	N/A	N/A

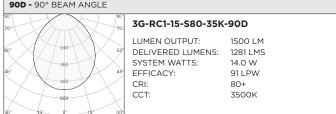
LUMEN OUTPUT MULTIPLIER: 27K=0.94, 30K=0.97, 35K=1.00, 40K=1.01

<b>10D -</b> 10° BEAM ANGLE		
90° 75°	3G-RC1-15-S80-35K	-10D
	LUMEN OUTPUT:	1500 LM
60°	DELIVERED LUMENS:	1313 LMS
4800	SYSTEM WATTS:	14.0 W
45° 45°	EFFICACY:	94 LPW
1 4400	CRI:	80+
8000	CCT:	3500K
30° 15° 30°		









# **3G-RC1**1 LIGHT MADISON - TRIM & TRIMLESS

#### HOUSING

New construction housing with IC housing option available Housing fabricated in cold rolled steel. Standard black powder coated finish Maximum ceiling thickness of 1". Consult factory for modifications All housing options designed to be easily converted in field to trim or trimless with minimal components

Housings are rated for #12 AWG, (4 in, 4 out),  $90^{\circ}$ C conductors and through branch wiring

#### **TRIM**

Features a 3/4" removable trim assembly designed to conceal inner hardware

#### **TRIMLESS**

Aluminum mudding flange features a unique reveal that emulates drywall Integral aluminum blocking support provided to ensure fixture is properly secured within ceiling structure

#### **ADJUSTABILITY**

Solid aluminum double gimbal with dual axis adjustability Each double gimbal can be locked in place

#### **OPTICS**

Regressed LED source for enhanced glare control Proprietary anodized, aluminum reflectors are field replaceable (10° reflector not interchangeable) Available in 10°, 20°, 40°, 60° and 90°

#### **LISTING**

ETL listed and conforms to UL1598 standard. Certified to CSA22.2 No.250.0. Rated for indoor dry or damp locations

#### WARRANTY

5 Year Warranty on LED and drivers Manufacturer 1 Year Warranty for defects in material and workmanship under normal use

Ambient temperature at fixture should not exceed 25°C

#### **ELECTRICAL**

Standard 0-10V, constant current drivers with 100-1% dimming range and >0.9 power factor

Standard 120/277V universal voltage drivers. Optional 347V, 0-10V drivers 120V Forward Phase/Reverse Phase driver option with 100-1% dimming range eldoLED 0-10V driver option available with 100-0.01% dimming range eldoLED DALI and Lutron EcoSystem driver options available with 100-1% dimming range

DMX driver option available with 100-0% dimming range All drivers are integral and easily accessible through fixture aperture

#### **LED SYSTEM**

Citizen LED module (field replaceable)
Color consistency <2 SDCM
Standard (80+ CRI). Optional (90+ and 97+ CRI)
Available in 27K, 30K, 35K, and 40K
L90 >50,000 hours
5 Year Warranty

#### MOUNTING

Trim fixture designed for use in drywall, wood, acoustic ceiling tiles, and other architectural ceiling materials

Trimless fixture designed for use in drywall, mud-in ceiling applications Butterfly brackets compatible with  $1/2" \times 1/2"$  channel, 1/2", 5/8", 3/4" bar hanger, 1/2" EMT, and furring strips (supplied by others)



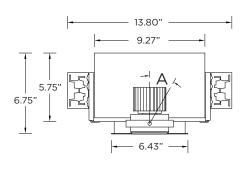
## TRIM HOUSING OPTIONS

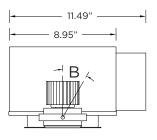
NC - NEW CONSTRUCTION (NON-IC)

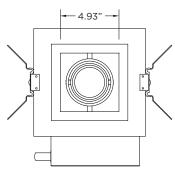
IC - IC HOUSING (2200LM MAX)

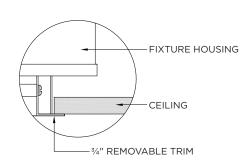
**CP -** CHICAGO PLENUM HOUSING

<b>Up to 1500lm</b> 45° 45°	АВ	LUMEN OUTPUT
	45° 45°	Up to 1500lm
<b>2200lm/3000lm</b> 35° 35°	35° 35°	2200lm/3000lm
<b>4000lm</b> 20° 30°	20° 30°	4000lm









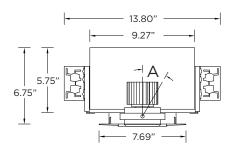
### TRIMLESS HOUSING OPTIONS

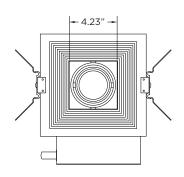
NC - NEW CONSTRUCTION (NON-IC)

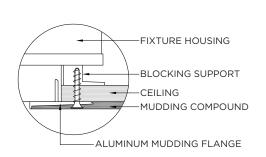
IC - IC HOUSING (2200LM MAX)

**CP -** CHICAGO PLENUM HOUSING

	LUMEN OUTPUT	Α
	Up to 1500lm	45°
	2200lm/3000lm	35°
	4000lm	20°
11.49" <del>_</del>		
8.95"		







В人

В

45°

35° 30°