

# 3G-RC1-5RD

5" ROUND MADISON TRIM & TRIMLESS

New construction housing with IC housing option available Machined aluminum insert with seamless ceiling integration Trim fixture designed to conceal internal hardware Machined aluminum double gimbal. Adjustable and lockable 2.75" Regressed LED source for enhanced glare control Lumen range up to 4000lm (80+, 90+, and 97+ CRI options) 1% dimming standard with several integral driver options



PROJECT:					TYPE:				
CATALOG#:					DATE:		QTY:		
CAT. NO	LUMEN OU	TPUT	CRI	COLOR TEMP	BEAM AN	IGLE	VOLTAGE		
3G-RC1-5RD			<b>580 -</b> 80+ CRI <b>1</b> <b>H90 -</b> 90+ CRI <b>H97 -</b> 97+ CRI <b>1</b>	27K - 2700K 30K - 3000K 35K - 3500K 40K - 4000K	10D - 10°     20D - 20°     40D - 40°     60D - 60°     90D - 90°     *90D reflector     standard with	> > > * r supplied	UNV - 120/277V 120 - 120V 347 - 347V <sup>3</sup>		
DRIVER		FLANGE T	YPE	GIMBAL FINISH		HOUSING	HOUSING INTERIOR		
DIM - 0-10V (100-1%)   LE - PHASE DIM <sup>4</sup> (TRIAC/ELV, 100-1%)   D01 - 0-10V (100-01%)   DALI - DALI (100-1%) <sup>5</sup> DHL2 - LUTRON HI-LUME (1% ECOSYSTEM)   DMX - DMX (100-0%)		WT - WHI ST - SILV BT - BLA CT - CUS XTR - TRIN	'ER TRIM CK TRIM	NG - NATURAL ALUMINUM BG - BLACK GIMBAL WG - WHITE GIMBAL		BK - BLAC	BK - BLACK		
HOUSING TYPE NC - NEW CONSTRUCT IC - IC HOUSING <sup>6</sup>	ION (non-ic)	LS - LINE PM - PRIS SF - SOF CP - CHIO BH - C-CI EMR - EME (REMO							

1 S80 not available in 27K. H97 available in 30K and 35K as standard and available up to 3000lm

2 10D reflector available up to 2200lm

3 347 available in "DIM" 0-10V only (100-1%)

4 Phase dimming options available in 120V only

5 DALI-2 (Type 6) provided as standard. Please consult factory for DALI (Type 8) options

6 IC Housing available up to 2200lm

7 Emergency battery installed remotely by others. Not accessible through the inside of the fixture



1500 LM

1440 LMS

103 LPW

14.0 W

3500K

1500 LM

1281 LMS

14.0 W

91 LPW

3500K


80+

80+

## BASED ON 20° BEAM ANGLE AND 3500K SOURCE

	80+ CRI			90+ CRI			97+ CRI		
LUMEN OUTPUT	DELIVERED LUMENS	SYSTEM WATTS	EFFICACY (LPW)	DELIVERED LUMENS	SYSTEM WATTS	EFFICACY (LPW)	DELIVERED LUMENS	SYSTEM WATTS	EFFICACY (LPW)
1000LMs	1080	10.3	105	951	10.3	92	886	10.3	86
1500LMs	1444	14.0	103	1271	14.0	91	1184	14.0	85
2200LMs	2089	22.0	95	1838	22.0	84	1713	22.0	78
3000LMs	2815	31.3	90	2477	31.3	79	2308	31.3	74
4000LMs	3958	43.0	92	3483	43.0	81	N/A	N/A	N/A

LUMEN OUTPUT MULTIPLIER: 27K=0.94, 30K=0.97, 35K=1.00, 40K=1.01





**3G-RC1-5RD** 5" ROUND MADISON - TRIM & TRIMLESS

## HOUSING

New construction housing with IC housing option available Housing fabricated in cold rolled steel. Standard black powder coated finish Maximum ceiling thickness of 1". Consult factory for modifications All housing options designed to be easily converted in field to trim or trimless with minimal components

Housings are rated for #12 AWG, (4 in, 4 out),  $90^{\circ}C$  conductors and through branch wiring

#### TRIM

Features a 3/4" removable trim assembly designed to conceal inner hardware

#### TRIMLESS

Mudding flange with integral blocking support Machined aluminum insert with seamless ceiling integration

### ADJUSTABILITY

Solid aluminum double gimbal with dual axis adjustability Each double gimbal can be locked in place

#### OPTICS

Regressed LED source for enhanced glare control Proprietary anodized, aluminum reflectors are field replaceable (10° reflector not interchangeable) Available in 10°, 20°, 40°, 60° and 90°

# LISTING

ETL listed and conforms to UL1598 standard. Certified to CSA22.2 No.250.0. Rated for indoor dry or damp locations

### WARRANTY

5 Year Warranty on LED and drivers Manufacturer 1 Year Warranty for defects in material and workmanship under normal use Ambient temperature at fixture should not exceed 25°C

#### ELECTRICAL

Standard 0-10V, constant current drivers with 100-1% dimming range and >0.9 power factor

Standard 120/277V universal voltage drivers. Optional 347V, 0-10V drivers 120V Forward Phase/Reverse Phase driver option with 100-1% dimming range eldoLED 0-10V driver option available with 100-0.01% dimming range eldoLED DALI and Lutron EcoSystem driver options available with 100-1% dimming range

DMX driver option available with 100-0% dimming range All drivers are integral and easily accessible through fixture aperture

### LED SYSTEM

Citizen LED module (field replaceable) Color consistency <2 SDCM Standard (80+ CRI). Optional (90+ and 97+ CRI) Available in 27K, 30K, 35K, and 40K L90 >50,000 hours 5 Year Warranty

#### MOUNTING

Trim fixture designed for use in drywall, wood, acoustic ceiling tiles, and other architectural ceiling materials

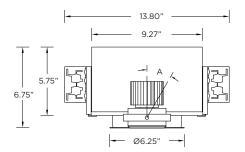
Trimless fixture designed for use in drywall, mud-in ceiling applications Butterfly brackets compatible with  $1/2" \times 1/2"$  channel, 1/2", 5/8", 3/4" bar hanger, 1/2" EMT, and furring strips (supplied by others)

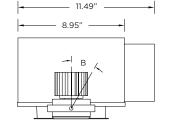


## HOUSING OPTIONS

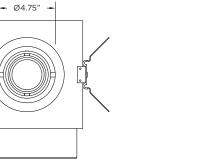
# TRIM HOUSING OPTIONS

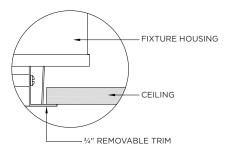
NC - NEW CONSTRUCTION (NON-IC) IC - IC HOUSING (2200LM MAX) CP - CHICAGO PLENUM HOUSING





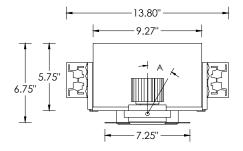
LUMEN OUTPUT	Α	В
Up to 1500lm	45°	45°
2200lm/3000lm	35°	35°
4000lm	20°	30°

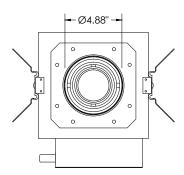




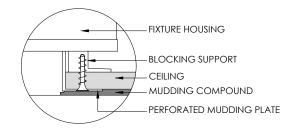
### TRIMLESS HOUSING OPTIONS

NC - NEW CONSTRUCTION (NON-IC) IC - IC HOUSING (2200LM MAX) CP - CHICAGO PLENUM HOUSING





| ← 11.49" ← | ← 8.95" ← | ← B ← | ← 7.25" ← |



LUMEN OUTPUT	A	в
Up to 1500lm	45°	45°
2200lm/3000lm	35°	35°
4000lm	20°	30°