


# **3G-RC2M5-4RD**

2 LIGHT 4" ROUND MINI MADISON TRIMLESS

New construction and IC housing options available
Machined aluminum insert with seamless ceiling integration
Machined aluminum double gimbal. Adjustable and lockable
1.95" Regressed LED source for enhanced glare control
Lumen range up to 2200lm (80+, 90+, and 97+ CRI options)
1% dimming standard with several integral driver options



PROJECT:	TYPE:			
CATALOG#:	DATE:		QTY:	

CAT. NO	LUMEN OUTPUT	CRI	COLOR TEMP	BEAM ANGLE	VOLTAGE
3G-RC2M5-4RD	<b>10 -</b> 1000 LUMENS	<b>S80 -</b> 80+ CRI <sup>1</sup>	<b>27K -</b> 2700K	<b>20D -</b> 20°	<b>UNV -</b> 120/277V
	<b>15 -</b> 1500 LUMENS	<b>H90 -</b> 90+ CRI	<b>30K -</b> 3000K	<b>40D -</b> 40°	<b>120 -</b> 120V
	<b>22 -</b> 2200 LUMENS	<b>H97 -</b> 97+ CRI <sup>1</sup>	<b>35K -</b> 3500K	60D - 60°	<b>347 -</b> 347V <sup>2</sup>
			<b>40K -</b> 4000K	<b>90D -</b> 90° *	
				*90D reflector supplied standard with lens	

DRIVER	FLANGE TYPE	GIMBAL FINISH	HOUSING INTERIOR
<b>DIM</b> - O-10V (100-1%)	XTR - TRIMLESS (MUD-IN DRYWALL)	NG - NATURAL ALUMINUM	BK - BLACK
LE - PHASE DIM <sup>3</sup> (TRIAC/ELV, 100-1%)		BG - BLACK GIMBAL WG - WHITE GIMBAL	
<b>D01</b> - O-10V (100-0.1%)		WITTE SIMBAL	
DALI - DALI (100-1%) 4			
DHL2 - LUTRON HI-LUME (1% ECOSYSTEM)			

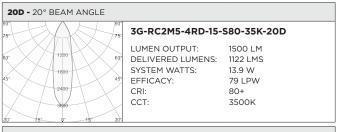
HOUSING TYPE	OPTIONS
NC - NEW CONSTRUCTION (NON-IC)	2C - 2 CIRCUIT
IC - IC HOUSING	HXB - BLACK HEXCELL LOUVER
	LS - LINEAR SPREAD LENS
	PM - PRISMATIC LENS
	SB - SANDBLASTED LENS
	SF - SOFTENING LENS
	CP - CHICAGO PLENUM
	BH - C-CHANNEL BAR HANGERS
	EMR - EMERGENCY BATTERY 5 (REMOTE)
	Maximum 3 optical accessories. See optical accessories page for more options

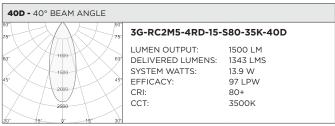
- $\,\mathbf{1}\,\,$  S80 not available in 27K. H97 available in 30K and 35K as standard
- **2** 347 available in "DIM" 0-10V only (100-1%)
- 3 Phase dimming options available in 120V only
- 4 DALI-2 (Type 6) provided as standard. Please consult factory for DALI (Type 8) options
- ${\bf 5} \ \ {\sf Emergency\ battery\ installed\ remotely\ by\ others.\ Not\ accessible\ through\ the\ inside\ of\ the\ fixture}$

## BASED ON 60° BEAM ANGLE AND 3500K SOURCE (PER FIXTURE HEAD)

LUMEN OUTPUT	80+ CRI		90+ CRI			97+ CRI				
	DELIVERED LUMENS	SYSTEM WATTS	EFFICACY (LPW)	DELIVERED LUMENS	SYSTEM WATTS	EFFICACY (LPW)	DELIVERED LUMENS	SYSTEM WATTS	EFFICACY (LPW)	
1000LN	1s	1015	10.2	100	893	10.2	88	833	10.0	82
1500LM	1s	1400	13.9	101	1232	13.9	89	1148	13.9	83
2200LN	1s	2194	22.0	100	1931	22.0	88	1799	22.0	82

LUMEN OUTPUT MULTIPLIER: 27K=0.94, 30K=0.97, 35K=1.00, 40K=1.01





#### **HOUSING**

New construction, shallow housing and IC housing options available Housing fabricated in cold rolled steel. Standard black powder coated finish Maximum ceiling thickness of 1". Consult factory for modifications Housings are rated for #12 AWG, (4 in, 4 out), 90°C conductors and through branch wiring

## **TRIM**

Features a 3/4" removable trim assembly designed to conceal inner hardware

## **TRIMLESS**

Aluminum mudding flange features a unique reveal that emulates drywall Integral aluminum blocking support provided to ensure fixture is properly secured within ceiling structure

## **ADJUSTABILITY**

Solid aluminum 50mm double gimbal with dual axis adjustability Each double gimbal can be locked in place

## **OPTICS**

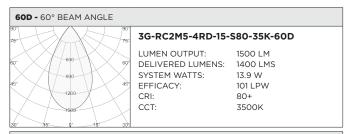
Regressed LED source for enhanced glare control Proprietary anodized, aluminum reflectors are field replaceable (20° reflector not interchangeable) Available in 20°, 40°, 60°, and 90°

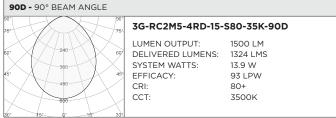
## WARRANTY

5 Year Warranty on LED and drivers

Manufacturer 1 Year Warranty for defects in material and workmanship under normal use

Ambient temperature at fixture should not exceed 25°C





## FI FCTRICAL

Standard 0-10V, constant current drivers with 100-1% dimming range and >0.9 power factor

Standard 120/277V universal voltage drivers. Optional 347V, 0-10V drivers 120V Forward Phase/Reverse Phase driver option with 100-1% dimming range eldoLED 0-10V driver option available with 100-0.01% dimming range eldoLED DALI and Lutron EcoSystem driver options available with 100-1% dimming range

DMX driver option available with 100-0% dimming range All drivers are integral and easily accessible through fixture aperture

## **LED SYSTEM**

Citizen LED module (field replaceable) Color consistency <2 SDCM Standard (80+ CRI). Optional (90+ and 97+ CRI) Available in 27K, 30K, 35K, and 40K L90 >50,000 hours 5 Year Warranty

## **MOUNTING**

Designed for use in drywall, mud-in ceiling applications Butterfly brackets compatible with 1/2" x 1/2" channel, 1/2", 5/8", 3/4" bar hanger, 1/2" EMT, and furring strips (supplied by others)

## LISTING

ETL listed and conforms to UL1598 standard. Certified to CSA22.2 No.250.0. Rated for indoor dry or damp locations



# TRIMLESS HOUSING OPTIONS

NC - NEW CONSTRUCTION (NON-IC)

IC - IC HOUSING

**CP -** CHICAGO PLENUM HOUSING

