
# 3G LIGHTING

### **3G-RMZ1**

1 LIGHT RECESSED ZOIE

1.14" aperture high performance mini downlight
Features matte black or matte white multi-faceted louvers
Regressed LED source with enhanced glare control, UGR <16
Shallow housing standard along with remodel housing option
Remote driver options with standard 1% dimming range



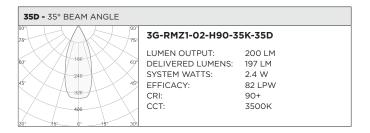
PROJECT:				TYPE:			
CATALOG#:				DATE:	QTY:		
CAT. NO	LUMEN OUTPUT	CRI	COLOR TEMP	BEAM ANGLE	VOLTAGE		
3G-RMZ1  02 - 200 LUMENS  Lumen output based on 35K. See performance chart for additional info		<b>H90 -</b> 90+ CRI	<b>27K -</b> 2700K <b>30K -</b> 3000K <b>35K -</b> 3500K	<b>35D -</b> 35° <b>55D -</b> 55°	UNV - 120/277V 120 - 120V 347 - 347V1		
DRIVER		FLANGE TYPE	LOUVER FINISH	HOUSING TYPE			
RDIM - REMOTE 0-10V (100-1%)  RD01 - REMOTE 0-10V (100-0.1%)  RDALI - REMOTE DALI (100-1%) <sup>2</sup> RDHLP - REMOTE LUTRON HI-LUME (1% ECOSYSTEM)  RD347 - 347V REMOTE 0-10V (100-1%)		WT - WHITE TRIM BT - BLACK TRIM XTR - TRIMLESS (MUD-IN DRYWALL)	WLV - WHITE BLV - BLACK	SHRM - SHALLOW HOUSING & REMOTE DRIVER OPTION  RMDRM - REMODEL FIXTURE & REMOTE DRIVER OPTION  Shallow Housing is IC Rated			

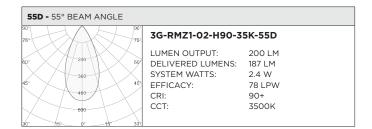
OPTIONS	
CP - CHICAGO PLENUM	

- 1 347 available in "DIM" 0-10V only (100-1%)
- 2 DALI-2 (Type 6) provided as standard. Please consult factory for DALI (Type 8) options

#### BASED ON 35°, 90+ CRI AND 3500K SOURCE

LUMEN OUTPUT	COLOR TEMP	DELIVERED LUMENS	SYSTEM WATTS	EFFICACY (LPW)	
	27K	177	2.4	74	
<b>02 -</b> 200 LUMENS	30K	185	2.4	77	
	35K	197	2.4	82	



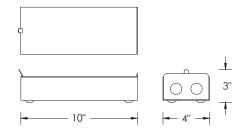



#### REMOTE POWER SUPPLY OPTIONS

3G DRIVER CODE	DIMMING METHOD	DIMMING RANGE	VOLTAGE	MAX. DISTANCE	3G-RMZ1 (2.4W)	3G-RMZ2 (4.8W)	3G-RMZ4 (9.6W)	3G-RMZ8 (19.2W)	3G-RMZ12 (28.5W)
RDIM	0-10V	100-1%	120-277V	100ft (12AWG)	4 to 16	2 to 8	1 to 4	1 to 2	1
RD347	0-10V	100-1%	347V	100ft (12AWG)	3 to 16	2 to 8	1 to 4	1 to 2	1
RDHLP	LUTRON HI-LUME ECOSYSTEM	100-0.1%	120-277V	100ft (12AWG)	5 to 16	3 to 8	2 to 4	1 to 2	1
RDALI	DALI ELDOLED	100-1%	120-277V	100ft (12AWG)	1 to 16	1 to 8	1 to 4	1 to 2	1
RD01	0-10V ELDOLED	100-0.1%	120-277V	100ft (12AWG)	1 to 16	1 to 8	1 to 4	1 to 2	1

#### REMOTE POWER SUPPLY ENCLOSURE

#### WIRING DIAGRAM





Multiple Zoie fixtures must be connected in series

#### HOUSING

IC rated shallow housing and Chicago Plenum housing options available Remodel housing available with remote drivers

Maximum ceiling thickness of 1". Consult factory for modifications Housings are rated for #12 AWG, (4 in, 4 out), 90°C conductors and through branch wiring

#### **FACETED LOUVER**

1.14" aperture with regressed LED source for enhanced glare control Matte black or matte white faceted louver finish

#### **TRIM**

Cast aluminum trim flange with powder coated finish and minimal 0.300" overlap

#### **TRIMLESS**

Mudding flange features a perforated surface for easy mud-in application

#### **OPTICS**

Proprietary polycarbonate multi-faceted reflectors Available in 35° and 55°. UGR <16  $\,$ 

#### **LISTING**

ETL listed and conforms to UL1598 standard. Certified to CSA22.2 No.250.0. Rated for indoor locations

#### **ELECTRICAL**

Remote 0-10V, driver option (100-1% dimming standard with 100-0.1% option)
Remote Lutron EcoSystem and eldoLED DALI options (100-1% dimming)
Remote 120V Forward Phase driver option with 100-1% dimming

#### **LED SYSTEM**

Osram LED source Color consistency <2 SDCM Standard 90+ CRI Available in 27K, 30K, and 35K L90 >60,000 hours 5 year warranty

#### MOUNTING

Trim fixture designed for use in drywall, wood, acoustic ceiling tiles, and other ceiling materials

Trimless fixture designed for use in drywall, mud-in ceiling applications Recommended ceiling cut-out for remodel fixture:  $1.500^{\circ}$  x  $1.500^{\circ}$  Adjustable bar hangers extend from  $14^{\circ}$  to  $26^{\circ}$ 

#### WARRANTY

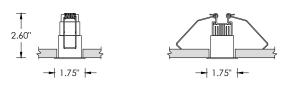
5 year warranty on LED and drivers

Manufacturer 1 year warranty for defects in material and workmanship under normal use

Ambient temperature at fixture should not exceed 25°C



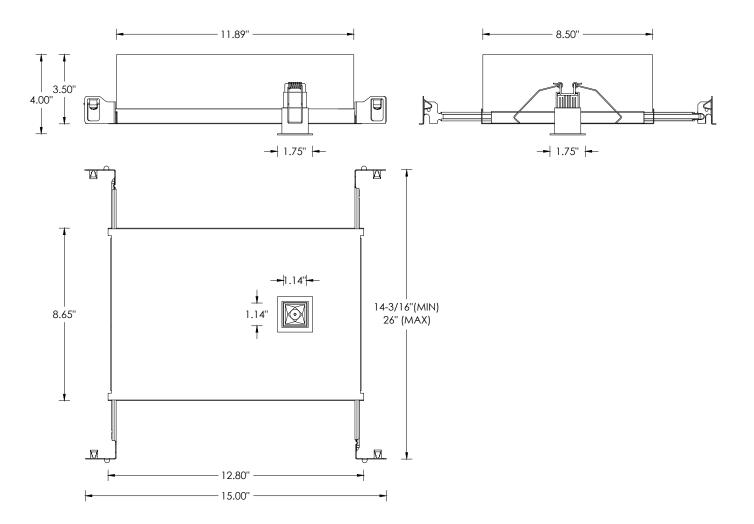
## RMDRM - REMODEL FIXTURE (NON-IC) AND REMOTE DRIVER OPTION





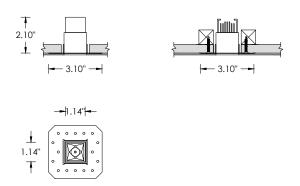
Recommended ceiling cut-out: 1.500" x 1.500"

### **SHRM -** SHALLOW HOUSING & REMOTE DRIVER OPTION (IC RATED AND CHICAGO PLENUM RATED)





### RMDRM - REMODEL FIXTURE (NON-IC) AND REMOTE DRIVER OPTION



Recommended ceiling cut-out: 1.500" x 1.500"

### SHRM - SHALLOW HOUSING & REMOTE DRIVER OPTION (IC RATED AND CHICAGO PLENUM RATED)

