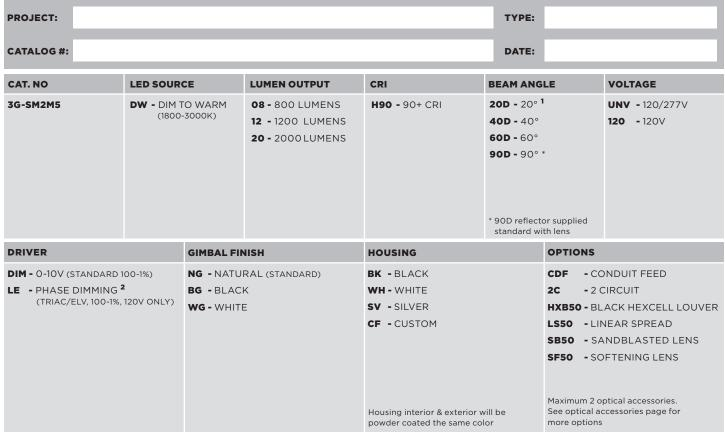


3G-SM2M5

2 LIGHT MINI MADISON SURFACE MOUNTED DYNAMIC WHITE

Extruded aluminum housing with fabricated mitered corners Housing design features a beveled edge with no visible hardware Machined aluminum double gimbal. Adjustable and lockable 1.95" Regressed LED source for enhanced glare control Dim to Warm LED option up to 2000Im (90+ CRI) 1% dimming standard with integral drivers


ORDERING INFORMATION



1 20D reflector available with 800 lumen output only

2 Forward Phase/Reverse Phase driver available in 120V only

3GD - Warm Dim



3GD

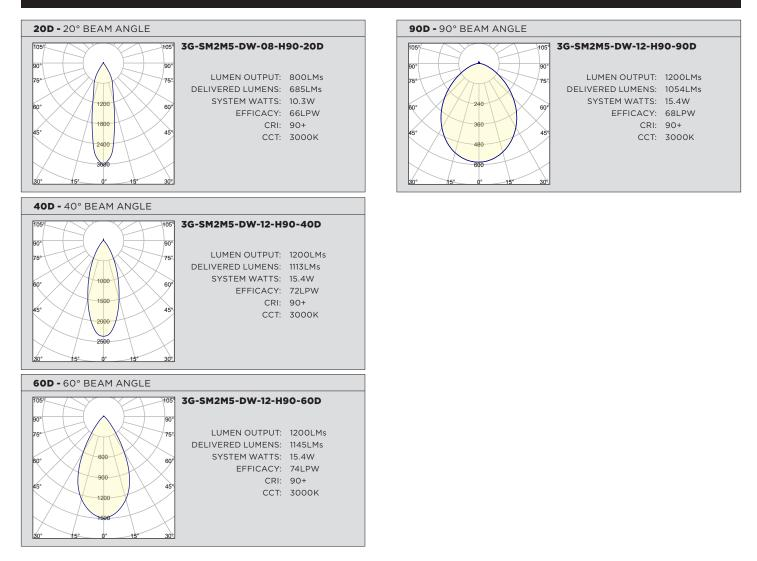
OCTOBER 26, 2022



PERFORMANCE CHART BASED ON 60° BEAM AND 3000K SOURCE (PER FIXTURE HEAD)

DIM TO WARM LUMEN OUTPUT	90+ CRI (3000K)		
	DELIVERED LUMENS	SYSTEM WATTS	EFFICACY (LPW)
800LMs	N/A	N/A	N/A
1200LMs	1145	15.4	74
2000LMs	1611	23.2	69

PHOTOMETRY (PER FIXTURE HEAD)







TECHNICAL

HOUSING

Extruded aluminum housing with fabricated mitered corners Housing design features a beveled edge with no visible hardware Integral driver compartment fabricated in cold rolled steel Standard polyester powder coated interior and exterior available in matte white, matte black, and matte silver

ADJUSTABILITY

Solid aluminum, 50mm machined double gimbals with dual axis adjustability (35°x35°) Each double gimbal can be locked into place

OPTICS

Regressed LED source for enhanced glare control Proprietary, high performance, anodized aluminum reflectors. Field replaceable Available in 20°, 40°, 60°, and 90° Fixture head designed to accept 2 optical accessories

ELECTRICAL

Standard 0-10V, constant current drivers with 100-1% dimming range and >0.9 power factor Standard 120/277V universal voltage drivers 120V Forward Phase/Reverse Phase driver option with 100-1% dimming range All drivers are integral and easily accessible through the top of the fixture housing

LED SYSTEM

Bridgelux LED module (field replaceable) Color consistency <3 SDCM Standard 90+ CRI Dim to Warm (1800K-3000K) L70 >50,000 hours 5 Year Warranty

MOUNTING

Suitable for surface mounted applications Suitable for drywall, concrete, wood, grid ceiling, and other architectural ceilings Fixture mounts to a standard junction box Optional conduit feed available

LISTING

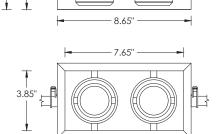
ETL listed and conforms to UL1598 standard. Certified to CSA22.2 NO.250.0. Rated for indoor dry or damp locations

WARRANTY

5 Year Warranty on LED and drivers Manufacturer 1 Year Warranty for defects in material and workmanship under normal use Ambient temperature at fixture should not exceed 25°C

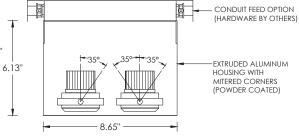






1

7.41'





CEILING MATERIAL

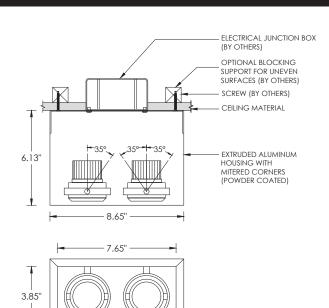
Ł

┝

0

-35°.

4.85"





3G-SM2M5

2 LIGHT MINI MADISON - SURFACE MOUNTED DYNAMIC WHITE

-35°.

4.85"