

PROJECT:

### 3G-PDL45RM5

4.5" MINI MADISON CYLINDER 7" AND 11" HEIGHT

4.5" diameter high performance adjustable cylinder Companion to 3G's Madison product family Machined aluminum double gimbal. Adjustable and lockable 1.95" Regressed LED source for enhanced glare control Extruded aluminum housing with powder coated finish Twist and lock construction and no visible hardware Lumen range up to 2200lm (80+, 90+, and 97+ CRI options) 1% dimming standard with several integral driver options



TYPE:

CATALOG#:					DATE:		QTY:	
CAT. NO	FIXTURE HEIGHT		LUMEN OUTPUT	CRI	COLOR TE	:MP	BEAM ANGLE	
3G-PDL45RM5	7H - 7" HEIGHT * 11H - 11" HEIGHT  *7H available in DIM & LE driver options only. Not available in 347V		10 - 1000 LUMENS 15 - 1500 LUMENS 22 - 2200 LUMENS	<b>S80 -</b> 80+ CRI <sup>1</sup> <b>H90 -</b> 90+ CRI <b>H97 -</b> 97+ CRI <sup>1</sup>	27K - 2700 30K - 3000 35K - 3500 40K - 4000	OK OK	20D - 20° 40D - 40° 60D - 60° 90D - 90° *	
VOLTAGE UNV - 120/277V 120 - 120V 347 - 347V <sup>2</sup>		DRIVER  DIM - 0-10V (100-1%)  LE - PHASE DIM 3		HOUSING FINISH  WH - WHITE BK - BLACK SV - SILVER CF - CUSTOM RAL COLOR		GIMBAL FINISH  NG - NATURAL  BG - BLACK  WG - WHITE		
CANOPY  WCN - WHITE (STANDARD)  BCN - BLACK  BC - BLACK			SUSPENSION LENGTH  C60 - 60" CABLE C120 - 120" CABLE		OPTIONS  HXB - HEXCELL LOUVER LS - LINEAR SPREAD LENS			

**S48 -** 48" STEM

**S96** - 96" STEM

All suspension options are field cuttable

- 1 S80 not available in 27K. H97 available in 30K and 35K as standard
- ${\bf 2}~$  347 available in "DIM" 0-10V only (100-1%). Not available with 7H model
- 3 Phase dimming options available in 120V only

**CFW - WHITE CONDUIT FEED** 

CFB - BLACK CONDUIT FEED
CANOPY
CFS - SILVER CONDUIT FEED
CANOPY

CANOPY

SCN - SILVER

- 4 DALI-2 (Type 6) provided as standard. Consult factory for DALI Type 8 option
- 5 Emergency battery installed remotely by others. Not accessible through the inside of the fixture

**RSW - WHITE RIGID STEM** 

**RSB** - BLACK RIGID STEM

RSS - SILVER RIGID STEM

**SB** - SANDBLASTED LENS

**EMR - EMERGENCY BATTERY 5** 

**SF** - SOFTENING LENS

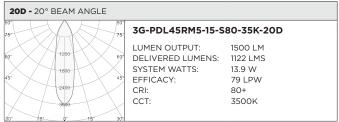
Maximum 2 optical accessories Not available with 90D reflector option

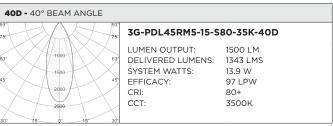
# **3G-PDL45RM5**4.5" MINI MADISON CYLINDER 7" AND 11" HEIGHT

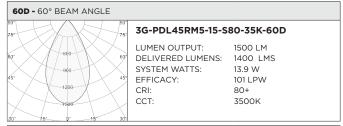
#### BASED ON 60° BEAM ANGLE AND 3500K SOURCE

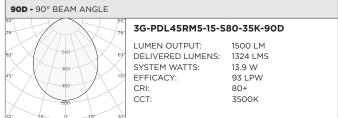
	80+ CRI			90+ CRI			97+ CRI		
LUMEN OUTPUT	DELIVERED LUMENS	SYSTEM WATTS	EFFICACY (LPW)	DELIVERED LUMENS	SYSTEM WATTS	EFFICACY (LPW)	DELIVERED LUMENS	SYSTEM WATTS	EFFICACY (LPW)
1000LMs	1015	10.2	100	893	10.2	88	833	10.0	82
1500LMs	1400	13.9	101	1232	13.9	89	1148	13.9	83
2200LMs	2194	22.0	100	1931	22.0	88	1799	22.0	82

LUMEN OUTPUT MULTIPLIER: 27K=0.94, 30K=0.97, 35K=1.00, 40K=1.01









#### **HOUSING**

Extruded aluminum housing with powder coated finish Twist and lock construction with no visible hardware

#### **BEVELED INSERT**

4.5" machined aluminum trim insert feature 3G's Mini Madison double gimbal Solid aluminum 50mm double gimbal with dual axis adjustability (15°x15°) Each double gimbal can be locked in place

#### OPTICS

Regressed LED source for enhanced glare control Proprietary anodized, aluminum reflectors are field replaceable (20° reflector not interchangeable) Available in 20°, 40°, 60° and 90°

#### **MOUNTING**

1/2" diameter rigid stem option with sloped ceiling adapter (field cuttable) Standard, 18-gauge, 5 conductor single circuit braided power feed (black and white finish)

All hardware included for mounting to 4" octagonal junction box Canopy provided in white finish as standard

#### WARRANTY

5 Year Warranty on LED and drivers

Manufacturer 1 Year Warranty for defects in material and workmanship under normal use

Ambient temperature at fixture should not exceed 25°C

#### **ELECTRICAL**

Standard 0-10V, constant current drivers with 100-1% dimming range and >0.9 power factor

120V Forward Phase/Reverse Phase driver option with 100-1% dimming

Standard 120/277V universal voltage with several driver options
All drivers are integral and easily accessible through luminaire aperture
7" models include 0-10V drivers that operate only with dimmers that
sink current (not designed for source current)

Compatible 0-10V dimmers for all 7" height models listed below: **Lutron** NFTV, **Lutron** DVTV , **Lutron** DVSTV, **Lutron** VIVE RMJS-8TN, **Leviton** IP710-DLZ, **Philips** SR1200ZTUNV, **Cooper** SF10P

#### **LED SYSTEM**

Citizen LED module (field replaceable)
Color consistency <2 SDCM
Standard (80+ CRI). Optional (90+ and 97+ CRI)
Available in 27K, 30K, 35K, and 40K
L90 >50,000 hours
5 Year Warranty

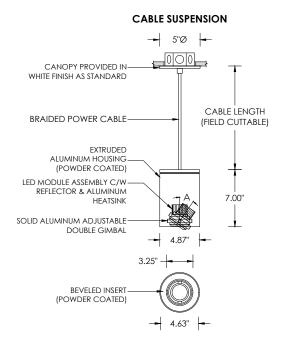
#### LISTING

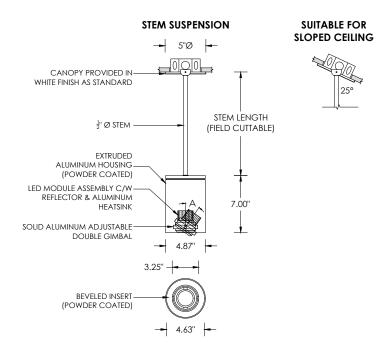
ETL listed and conforms to UL1598 standard. Certified to CSA22.2 No.250.0. Rated for indoor dry or damp locations



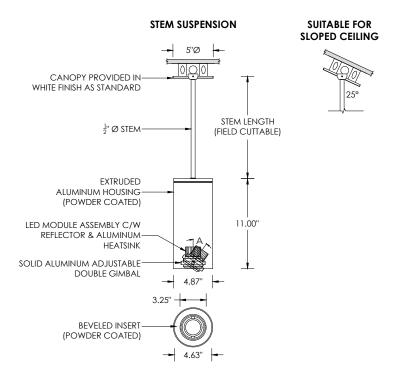
#### **RECESSED 4" OCTAGONAL JUNCTION BOX BY OTHERS**

STANDARD CANOPY MOUNT





# **CABLE SUSPENSION** CANOPY PROVIDED IN WHITE FINISH AS STANDARD CABLE LENGTH (FIELD CUTTABLE) BRAIDED POWER CABLE-**EXTRUDED** ALUMINUM HOUSING (POWDER COATED) LED MODULE ASSEMBLY C/W 11.00" REFLECTOR & ALUMINUM-HEATSINK **JLID ALUMINUM ADJUSTABLE** DOUBLE GIMBAL 3.25 BEVELED INSERT (POWDER COATED) 4.63"

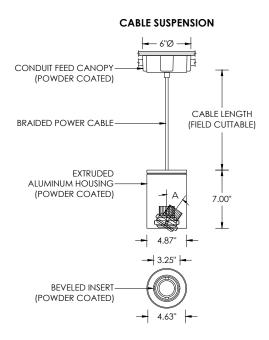


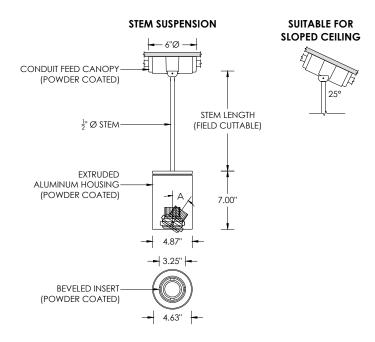
LUMEN OUTPUT	Α		
Up to 2200lm	15°		

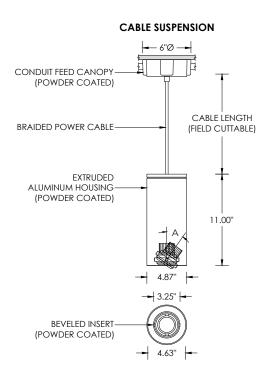


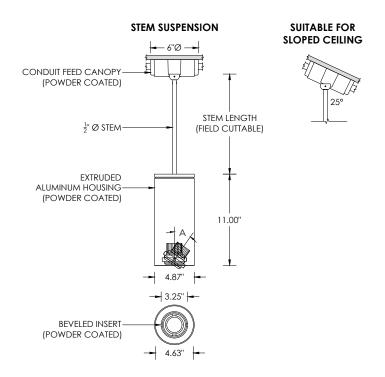
#### SURFACE 4" OCTAGONAL X 1.5" DEEP JUNCTION BOX BY OTHERS

CONDUIT FEED CANOPY MOUNT (CFX OPTION)









LUMEN OUTPUT	Α		
Up to 2200lm	15°		



## **CONDUIT FEED CANOPY MOUNTING OPTIONS**

