
3G LIGHTING

3G-RC1M3

3" SQUARE MICRO MADISON

Small 3" square, adjustable Madison downlight
1.2" Regressed LED source with enhanced glare control
Machined aluminum double gimbal with dual axis adjustability
Lumen range up to 1000lm (80+, 90+, and 97+ CRI options)
New construction, IC rated shallow housing
1% dimming standard with several integral driver options



PROJECT:	TYPE:				
CATALOG#:	DATE:		QTY:		

CAT. NO	LUMEN OUTPUT	CRI	COLOR TEMP	BEAM ANGLE	VOLTAGE
3G-RC1M3	07 - 700 LUMENS	S80 - 80+ CRI ¹	27K - 2700K	30D - 30°	UNV - 120/277V
	10 - 1000 LUMENS	H90 - 90+ CRI	30K - 3000K	45D - 45°	120 - 120V
		H97 - 97+ CRI ¹	35K - 3500K	65D - 65°	347 - 347V ²
			40K - 4000K		

DRIVER	FLANGE TYPE	GIMBAL FINISH	HOUSING INTERIOR
DIM - 0-10V (100-1%)	WT - WHITE TRIM	NG - NATURAL ALUMINUM	BK - BLACK
LE - PHASE DIM ³ (TRIAC/ELV, 100-1%)	ST - SILVER TRIM	BG - BLACK GIMBAL	
D01 - 0-10V (100-0.1%)	BT - BLACK TRIM	WG - WHITE GIMBAL	
DALI - DALI (100-1%) 4	XTR - TRIMLESS (MUD-IN DRYWALL)		
DHL2 - LUTRON HI-LUME (1% ECOSYSTEM)			
DMX - DMX (100-0%)			

HOUSING TYPE	OPTIONS
SH - SHALLOW HOUSING (IC RATED)	SF - SOFTENING LENS*
	HXB - BLACK HEXCELL LOUVER*
	CP - CHICAGO PLENUM
	EMR - EMERGENCY BATTERY (REMOTE) 5
	*Maximum 1 optical accessory

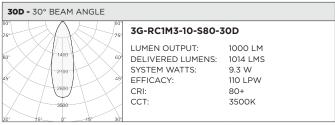
- $1 \hspace{0.1in}$ S80 not available in 27K. H97 available in 30K and 35K as standard
- 2 347 available in "DIM" 0-10V only (100-1%)
- 3 Phase dimming options available in 120V only
- 4 DALI-2 (Type 6) provided as standard. Please consult factory for DALI (Type 8) options
- ${\bf 5} \ \ {\bf Emergency\ battery\ installed\ remotely\ by\ others.\ Not\ accessible\ through\ the\ inside\ of\ the\ fixture$

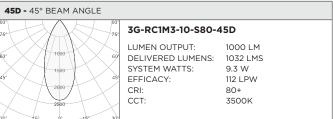
3G-RC1M33" SQUARE MICRO MADISON

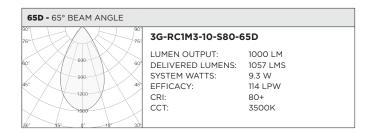
BASED ON 65° BEAM ANGLE AND 3500K SOURCE

LUMEN OUTPUT	80+ CRI		90+ CRI			97+ CRI			
	DELIVERED LUMENS	SYSTEM WATTS	EFFICACY (LPW)	DELIVERED LUMENS	SYSTEM WATTS	EFFICACY (LPW)	DELIVERED LUMENS	SYSTEM WATTS	EFFICACY (LPW)
700LMs	729	6.5	112	642	6.5	99	598	6.5	92
1000LMs	1057	9.3	114	930	9.25	101	866	9.25	94

LUMEN OUTPUT MULTIPLIER: 27K=0.94, 30K=0.97, 35K=1.00, 40K=1.01







HOUSING

New construction shallow housing is IC rated

Housing fabricated in cold rolled steel. Standard black powder coated finish Maximum ceiling thickness of 1". Consult factory for modifications Housings are rated for #12 AWG, (4 in, 4 out), 90°C conductors and through branch wiring

TRIM

Cast aluminum trim flange with matte powder coated finish and minimal 0.400" overlap

TRIMLESS

Aluminum mudding flange features a unique reveal that emulates drywall Integral aluminum blocking support provided to ensure fixture is properly secured within ceiling structure

ADJUSTABILITY

Solid, machined aluminum 30mm double gimbal with dual axis adjustability ($45^{\circ}x$ 40°)

OPTICS

Regressed, 1.2" LED source for enhanced glare control Proprietary, high performance reflectors. Field replaceable Available in 30°, 45°, and 65°

WARRANTY

5 Year Warranty on LED and drivers

Manufacturer 1 Year Warranty for defects in material and workmanship under normal use

Ambient temperature at fixture should not exceed 25°C

ELECTRICAL

Standard 0-10V, constant current drivers with 100-1% dimming range and >0.9 power factor

Standard 120/277V universal voltage drivers. Optional 347V, 0-10V drivers 120V Forward Phase/Reverse Phase driver option with 100-1% dimming range eldoLED 0-10V driver option available with 100-0.01% dimming range eldoLED DALI and Lutron EcoSystem driver options available with 100-1% dimming range

DMX driver option available with 100-0% dimming range All drivers are integral and easily accessible through fixture aperture

LED SYSTEM

Citizen LED module (field replaceable)
Color consistency <2 SDCM
Standard (80+ CRI). Optional (90+ and 97+ CRI)
Available in 27K, 30K, 35K, and 40K
L90 >50,000 hours
5 Year Warranty

MOUNTING

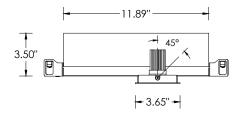
Trim fixture designed for use in drywall, wood, acoustic, and other architectural ceilings

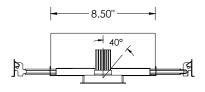
Trimless fixture designed for use in drywall, mud-in ceiling applications Recommended ceiling cut-out for all housing options (3 15/16" x 3 15/16") New construction, IC rated shallow housings ships with bar hangers (14" to 26" extension)

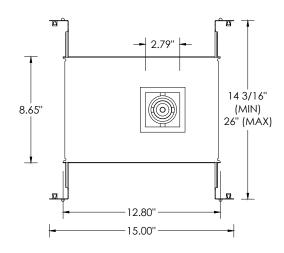
LISTING

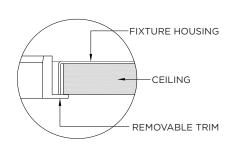
ETL listed and conforms to UL1598 standard. Certified to CSA22.2 No.250.0. Rated for indoor dry or damp locations

TRIM HOUSING OPTIONS









TRIMLESS HOUSING OPTIONS

