


3G-PDL33SF

3.3" DOWNLIGHT PENDANT 7" AND 11" HEIGHT

3.3" high performance downlight pendants
Companion to 3G-DL33S series downlight family
Extruded aluminum housing with powder coated finish
Twist and lock construction and no visible hardware
Regressed LED source for enhanced glare control
Lumen range up to 2200lm (80+, 90+, and 97+ CRI options)
1% dimming standard with several integral driver options



PROJECT:		TYPE:				
CATALOG#:		DATE:	QTY:			
				Г		
CAT. NO	FIXTURE HEIGHT	LUMEN OUTPUT	CRI	COLOR TEMP	BEAM ANGLE	
3G-PDL33SF	7H - 7" HEIGHT *	10 - 1000 LUMENS	S80 - 80+ CRI ¹	27K - 2700K	20D - 20°	
	11H - 11" HEIGHT	15 - 1500 LUMENS	H90 - 90+ CRI	30K - 3000K	40D - 40°	

VOLTAGE		DRIVER		HOUSING FINISH		INSERT FINISH		
	*7H available up to with integral driver options). Select re option for higher le	er (DIM & LE emote driver						
					40K - 4000	K	90D - 90°	
			22 - 2200 LUMENS	H97 - 97+ CRI ¹	35K - 3500	K	60D - 60°	
	11H - 11" HEIG	HT	15 - 1500 LUMENS	H90 - 90+ CRI	30K - 3000	K	40D - 40°	
3G-PDL33SF	7H - 7" HEIGHT *		10 - 1000 LUMENS	S80 - 80+ CRI ¹	27K - 2700k		20D - 20°	

VOLTAGE	DRIVER	HOUSING FINISH	INSERT FINISH
UNV - 120/277V	DIM - O-10V (100-1%)	WH - WHITE	WI - WHITE
120 - 120V 347 - 347V ²	LE - PHASE DIMMING 3 (TRIAC/ELV, 100-1%) D01 - 0-10V (100-0.1%) DALI - DALI (100-1%) 4 DHL2 - LUTRON HI-LUME (1% ECOSYSTEM) DMX - DMX (100-0%) RDIM - REMOTE 0-10 (100-1%) RLE - REMOTE PHASE (TRIAC/ELV, 100-1%)	BK - BLACK SV - SILVER CF - CUSTOM RAL COLOR	BI - BLACK SI - SILVER CI - CUSTOM RAL COLOR
	Remote drivers supplied with enclosure		

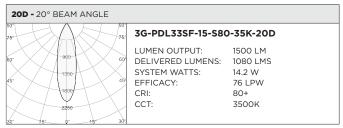
CANOPY	SUSPENSION TYPE	SUSPENSION LENGTH	OPTIONS		
WCN - WHITE (STANDARD)	WC - WHITE CABLE	C60 - 60" CABLE	LS - LINEAR SPREAD LENS		
BCN - BLACK	BC - BLACK CABLE	C120 - 120" CABLE	SB - SANDBLASTED LENS		
SCN - SILVER	RSW - WHITE RIGID STEM	S48 - 48" STEM	SF - SOFTENING LENS		
CFW - WHITE CONDUIT FEED	RSB - BLACK RIGID STEM	S96 - 96" STEM	(SUPPLIED STANDARD)		
CANOPY	RSS - SILVER RIGID STEM		EMR - EMERGENCY BATTERY 5 (REMOTE)		
CFB - BLACK CONDUIT FEED	RSC - CUSTOM RAL STEM		()		
CANOPY					
CFS - SILVER CONDUIT FEED					
CANOPY					
		All suspension options are field cuttable	Maximum 1 optical accessory Not available with 90D reflector option		

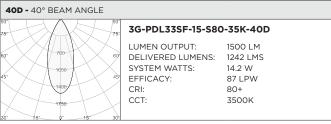
- $\,\mathbf{1}\,\,$ S80 not available in 27K. H97 available in 30K and 35K as standard
- ${\bf 2}\ \ {\bf 347}\ available\ in\ "DIM"\ 0-10V\ and\ "RDIM"\ 0-10V\ only\ (100-1\%).\ Not\ available\ with\ 7H\ model$
- 3 Phase dimming options available in 120V only
- 4 DALI-2 (Type 6) provided as standard. Consult factory for DALI Type 8 option
- 5 Emergency battery installed remotely by others. Not accessible through the inside of the fixture

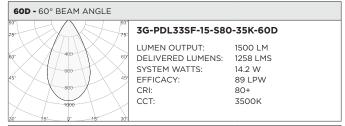
BASED ON 60° BEAM ANGLE AND 3500K SOURCE

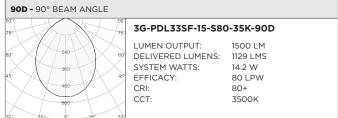
LUMEN OUTPUT	80+ CRI			90+ CRI			97+ CRI		
	DELIVERED LUMENS	SYSTEM WATTS	EFFICACY (LPW)	DELIVERED LUMENS	SYSTEM WATTS	EFFICACY (LPW)	DELIVERED LUMENS	SYSTEM WATTS	EFFICACY (LPW)
1000LMs	925	10.4	89	814	10.4	78	759	10.4	73
1500LMs	1258	14.2	89	1107	14.2	78	1031	14.2	73
2200LMs	1832	22.5	81	1612	22.5	72	1502	22.5	67

LUMEN OUTPUT MULTIPLIER: 27K=0.94, 30K=0.97, 35K=1.00, 40K=1.01









HOUSING

Extruded aluminum housing with powder coated finish

BEVELED INSERT

3.3" aperture with regressed LED source for enhanced glare control Cast aluminum insert with matte powder coated finish

OPTICS

Proprietary anodized, aluminum reflectors are field replaceable (20° reflector not interchangeable)

Available in 20°, 40°, 60° and 90°

MOUNTING

1/2" diameter rigid stem option with sloped ceiling adapter (field cuttable) Standard, 18-gauge, 5 conductor single circuit braided power feed (black and white finish)

All hardware included for mounting to 4" octagonal junction box Canopy provided in white finish as standard

Conduit feed cut-out canopy option designed to mount to 4 " octagonal junction box

WARRANTY

5 Year Warranty on LED and drivers

Manufacturer 1 Year Warranty for defects in material and workmanship under normal use

Ambient temperature at fixture should not exceed 25°C

ELECTRICAL

Standard 0-10V, constant current drivers with 100-1% dimming range and >0.9 power factor

Standard 120/277V universal voltage drivers. Optional 347V, 0-10V drivers 120V Forward Phase/Reverse Phase driver option with 100-1% dimming range eldoLED 0-10V driver option available with 100-0.01% dimming range eldoLED DALI and Lutron EcoSystem driver options available with 100-1% dimming range

DMX driver option available with 100-0% dimming range Integral drivers are easily accessible through fixture aperture 7" models include 0-10V drivers that operate only with dimmers that sink current (not designed for source current)

Compatible 0-10V dimmers for all 7" height models listed below: **Lutron** NFTV, **Lutron** DVTV , **Lutron** DVSTV, **Lutron** VIVE RMJS-8TN, **Leviton** IP710-DLZ, **Philips** SR1200ZTUNV, **Cooper** SF10P

LED SYSTEM

Citizen LED module (field replaceable)
Color consistency <2 SDCM
Standard (80+ CRI). Optional (90+ and 97+ CRI)
Available in 27K, 30K, 35K, and 40K
L90 >50,000 hours
5 Year Warranty

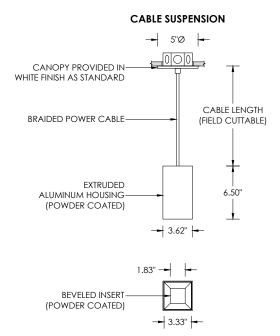
LISTING

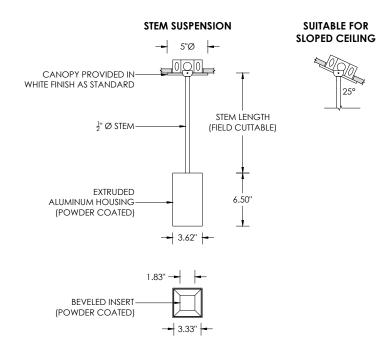
ETL listed and conforms to UL1598 standard. Certified to CSA22.2 No.250.0. Rated for indoor dry or damp locations



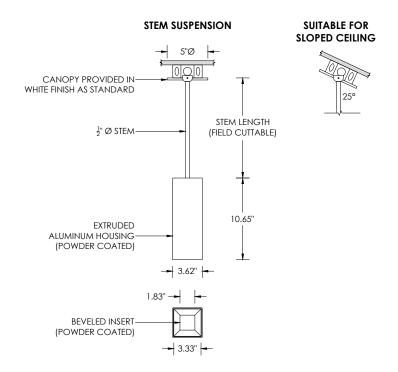
RECESSED 4" OCTAGONAL JUNCTION BOX BY OTHERS

STANDARD CANOPY MOUNT





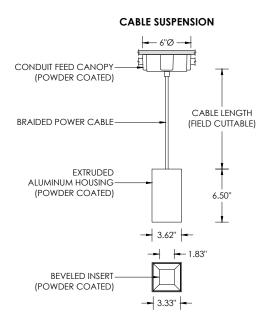
CABLE SUSPENSION CANOPY PROVIDED IN WHITE FINISH AS STANDARD BRAIDED POWER CABLE CABLE LENGTH (FIELD CUTTABLE) EXTRUDED ALUMINUM HOUSING (POWDER COATED) 1.83" BEVELED INSERT (POWDER COATED) 3.33"

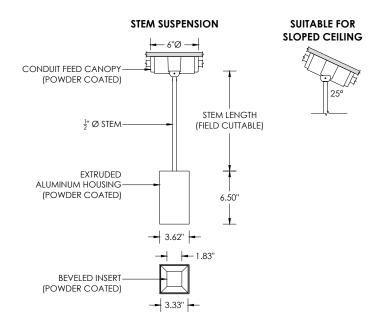


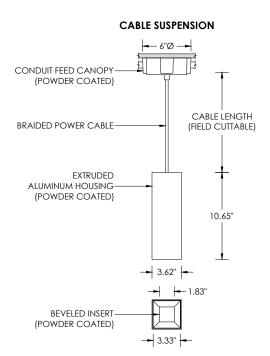


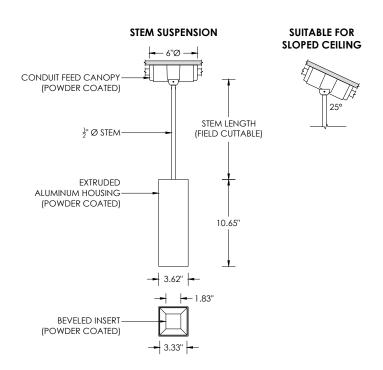
SURFACE 4" OCTAGONAL X 1.5" DEEP JUNCTION BOX BY OTHERS

CONDUIT FEED CANOPY MOUNT (CFX OPTION)











CONDUIT FEED CANOPY MOUNTING OPTIONS

