

3G-PDL33SM3

3.3" MICRO MADISON PENDANT 7" AND 11" HEIGHT

3.3" high performance adjustable Micro Madison Pendants
1.2" Regressed LED source with enhanced glare control
Companion to 3G's Madison product family
Machined aluminum trim features 3G's Micro Madison double gimbal
Extruded aluminum housing with powder coated finish
Lumen range up to 1000lm (80+, 90+, and 97+ CRI options)
1% dimming standard with integral driver options



PROJECT:		TYPE:	TYPE:			
CATALOG#:		DATE:	QTY:			
CAT. NO	FIXTURE HEIGHT	LUMEN OUTPUT	CRI	COLOR TEMP	BEAM ANGLE	
	100000000000000000000000000000000000000		-		-	
3G-PDL33SM3	7H - 7" HEIGHT	07 - 700 LUMENS *	\$80 - 80+ CRI 1	27K - 2700K	30D - 30° 45D - 45°	
	IIII - II HEIGHT	10 - 1000 LUMENS	H90 - 90+ CRI H97 - 97+ CRI 1	30K - 3000K 35K - 3500K	65D - 65°	
			H97 - 97 + CKI	40K - 4000K	030 - 03	
				John Hoodik		

VOLTAGE	DRIVER	HOUSING FINISH	GIMBAL FINISH		
UNV - 120/277V	DIM - O-10V (100-1%)	WH - WHITE	NG - NATURAL ALUMINUM		
120 - 120V	LE - PHASE DIM ²	BK - BLACK	BG - BLACK		
	(TRIAC/ELV, 100-1%)	SV - SILVER	WG - WHITE		
		CF - CUSTOM RAL COLOR			

CANOPY	SUSPENSION TYPE	SUSPENSION LENGTH	OPTIONS		
WCN - WHITE (STANDARD)	WC - WHITE CABLE	C60 - 60" CABLE	SF - SOFTENING LENS*		
BCN - BLACK	BC - BLACK CABLE	C120 - 120" CABLE	HXB - BLACK HEXCELL LOUVER*		
SCN - SILVER	RSW - WHITE RIGID STEM	S48 - 48" STEM			
CFW - WHITE CONDUIT FEED	RSB - BLACK RIGID STEM	S96 - 96" STEM			
CANOPY	RSS - SILVER RIGID STEM				
CFB - BLACK CONDUIT FEED	RSC - CUSTOM RAL STEM				
CANOPY					
CFS - SILVER CONDUIT FEED					
CANOPY					
		All suspension options are field cuttable	*Maximum 1 optical accessory		

 $^{{\}bf 1}~$ S80 not available in 27K. H97 available in 30K and 35K as standard

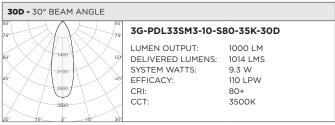
² Phase dimming options available in 120V only

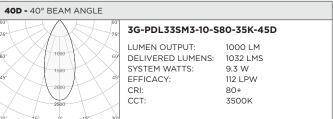


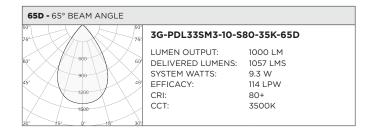
BASED ON 65° BEAM ANGLE AND 3500K SOURCE

LUMEN OUTPUT	80+ CRI		90+ CRI			97+ CRI			
	DELIVERED LUMENS	SYSTEM WATTS	EFFICACY (LPW)	DELIVERED LUMENS	SYSTEM WATTS	EFFICACY (LPW)	DELIVERED LUMENS	SYSTEM WATTS	EFFICACY (LPW)
700LMs	729	6.5	112	642	6.5	99	598	6.5	92
1000LMs	1057	9.3	114	930	9.25	101	866	9.25	94

LUMEN OUTPUT MULTIPLIER: 27K=0.94, 30K=0.97, 35K=1.00, 40K=1.01







HOUSING

Extruded aluminum housing with powder coated finish

REVELED INSERT

3.3" machined aluminum trim insert feature 3G's Micro Madison double gimbal Solid aluminum 30mm double gimbal with dual axis adjustability (35°x35°)

OPTICS

Regressed LED source for enhanced glare control Proprietary, high performance reflectors. Field replaceable Available in 30°, 45°, and 65°

MOUNTING

1/2" diameter rigid stem option with sloped ceiling adapter (field cuttable) Standard, 18-gauge, 5 conductor single circuit braided power feed (black and white finish)

All hardware included for mounting to 4" octagonal junction box Canopy provided in white finish as standard

Conduit feed cut-out canopy option designed to mount to 4" octagonal junction box

WARRANTY

5 Year Warranty on LED and drivers

Manufacturer 1 Year Warranty for defects in material and workmanship under normal use

Ambient temperature at fixture should not exceed 25°C

ELECTRICAL

Standard 0-10V, constant current drivers with 100-1% dimming range and >0.9 power factor

Standard 120/277V universal voltage drivers

120V Forward Phase/Reverse Phase driver option with 100-1% dimming range All drivers are integral and easily accessible through fixture aperture 7" models include 0-10V drivers that operate only with dimmers that

sink current (not designed for source current)

Compatible 0-10V dimmers for all 7" height models listed below: Lutron NFTV, Lutron DVTV, Lutron DVSTV, Lutron VIVE RMJS-8TN, Leviton IP710-DLZ, Philips SR1200ZTUNV, Cooper SF10P

LED SYSTEM

Citizen LED module (field replaceable) Color consistency <2 SDCM Standard (80+ CRI). Optional (90+ and 97+ CRI) Available in 27K, 30K, 35K, and 40K L90 >50,000 hours 5 Year Warranty

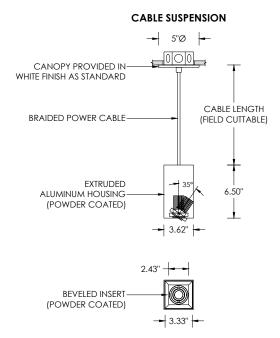
LISTING

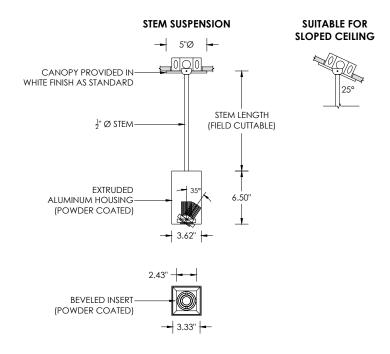
ETL listed and conforms to UL1598 standard. Certified to CSA22.2 No.250.0. Rated for indoor dry or damp locations

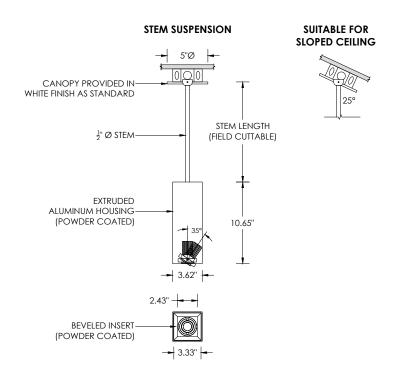


RECESSED 4" OCTAGONAL JUNCTION BOX BY OTHERS

STANDARD CANOPY MOUNT



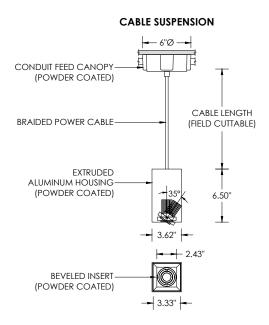


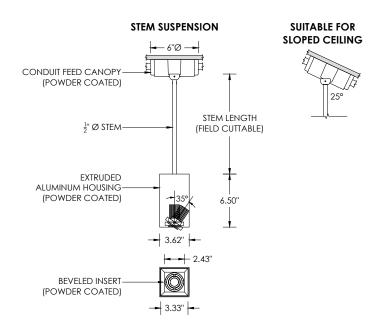


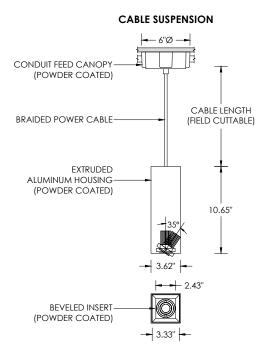


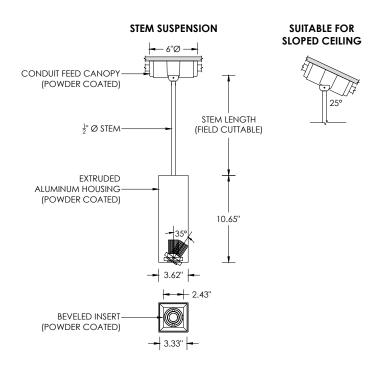
SURFACE 4" OCTAGONAL X 1.5" DEEP JUNCTION BOX BY OTHERS

CONDUIT FEED CANOPY MOUNT (CFX OPTION)











CONDUIT FEED CANOPY MOUNTING OPTIONS

