

3G-SDL33RF

3.3" DOWNLIGHT CYLINDER 7" AND 11" HEIGHT

3.3" diameter high performance cylinders
Companion to 3G-DL33R series downlight family
Extruded aluminum housing with powder coated finish
Regressed LED source for enhanced glare control
Lumen range up to 2200lm (80+, 90+, and 97+ CRI options)
1% dimming standard with several integral driver options



PROJECT:	TYPE:			
CATALOG#:	DATE:		QTY:	

CAT. NO	FIXTURE HEIGHT	LUMEN OUTPUT	CRI	COLOR TEMP	BEAM ANGLE
3G-SDL33RF	7H - 7" HEIGHT *	10 - 1000 LUMENS	S80 - 80+ CRI ¹	27K - 2700K	20D - 20°
	11H - 11" HEIGHT	15 - 1500 LUMENS	H90 - 90+ CRI	30K - 3000K	40D - 40°
		22 - 2200 LUMENS	H97 - 97+ CRI 1	35K - 3500K	60D - 60°
				40K - 4000K	90D - 90°
	*7H available up to 1500lm with integral driver (DIM & LE options). Select remote driver option for higher lumen outputs				

VOLTAGE	DRIVER	HOUSING FINISH	INSERT FINISH
UNV - 120/277V	DIM - 0-10V (100-1%)	WH - WHITE	WI - WHITE
120 - 120V	LE - PHASE DIMMING 3	BK - BLACK	BI - BLACK
347 - 347V ²	(TRIAC/ELV, 100-1%)	SV - SILVER	SI - SILVER
	DO1 - 0-10V (100-0.1%)	CF - CUSTOM RAL COLOR	CI - CUSTOM RAL COLOR
	DALI - DALI (100-1%) 4 DHL2 - LUTRON HI-LUME		
	(1% ECOSYSTEM)		
	DMX - DMX (100-0%)		
	RDIM - REMOTE 0-10 (100-1%)		
	RLE - REMOTE PHASE (TRIAC/ELV, 100-1%)		
*Not available with 7H model	Remote drivers supplied with enclosure		

OPTIONS

- LS LINEAR SPREAD LENS
- **SB** SANDBLASTED LENS
- **SF** SOFTENING LENS (SUPPLIED STANDARD)
- **CFW -** WHITE CONDUIT FEED CANOPY
- CFB BLACK CONDUIT FEED CANOPY
- CFS SILVER CONDUIT FEED CANOPY
- FXC SEAMLESS CANOPY OPTION
- EMR EMERGENCY BATTERY (REMOTE) 5

Maximum 1 optical accessory Not available with 90D reflector option

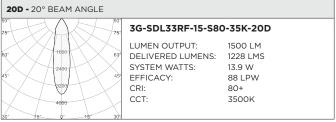
- 1 S80 not available in 27K. H97 available in 30K and 35K as standard
- 2 347 available in "DIM" 0-10V and "RDIM" 0-10V only (100-1%). Not available with 7H model
- 3 Phase dimming options available in 120V only
- 4 DALI-2 (Type 6) provided as standard. Consult factory for DALI Type 8 option
- 5 Emergency battery installed remotely by others. Not accessible through the inside of the fixture

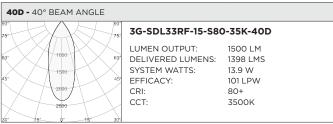


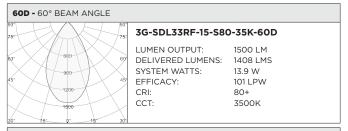
BASED ON 60° BEAM ANGLE AND 3500K SOURCE

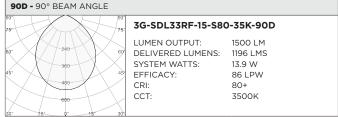
LUMEN OUTPUT	80+ CRI			90+ CRI			97+ CRI		
	DELIVERED LUMENS	SYSTEM WATTS	EFFICACY (LPW)	DELIVERED LUMENS	SYSTEM WATTS	EFFICACY (LPW)	DELIVERED LUMENS	SYSTEM WATTS	EFFICACY (LPW)
1000LMs	1080	10.3	105	950	10.3	92	886	10.3	86
1500LMs	1408	13.9	101	1239	13.9	89	1155	13.9	83
2200LMs	2132	21.9	97	1876	21.9	86	1748	21.9	80

LUMEN OUTPUT MULTIPLIER: 27K=0.94, 30K=0.97, 35K=1.00, 40K=1.01









HOUSING

Extruded aluminum housing with powder coated finish Twist and lock construction with no visible hardware

BEVELED INSERT

3.3" aperture with regressed LED source for enhanced glare control Cast aluminum insert with matte powder coated finish

OPTICS

Proprietary anodized, aluminum reflectors are field replaceable (20 $^{\circ}$ reflector not interchangeable)

Available in 20°, 40°, 60° and 90°

LISTING

ETL listed and conforms to UL1598 standard. Certified to CSA22.2 No.250.0. Rated for indoor dry or damp locations

WARRANTY

5 Year Warranty on LED and drivers

Manufacturer 1 Year Warranty for defects in material and workmanship under normal use

Ambient temperature at fixture should not exceed 25°C

ELECTRICAL

Standard 0-10V, constant current drivers with 100-1% dimming range and >0.9 power factor

120V Forward Phase/Reverse Phase driver option with 100-1% dimming range Standard 120/277V universal voltage with several driver options

All drivers are integral and easily accessible through luminaire aperture 7" models include 0-10V drivers that operate only with dimmers that sink current (not designed for source current)

Compatible 0-10V dimmers for all 7" height models listed below:

Lutron NFTV, Lutron DVTV, Lutron DVSTV, Lutron VIVE RMJS-8TN, Leviton IP710-DLZ, Philips SR1200ZTUNV, Cooper SF10P

LED SYSTEM

Citizen LED module (field replaceable) Color consistency <2 SDCM Standard (80+ CRI). Optional (90+ and 97+ CRI) Available in 27K, 30K, 35K, and 40K L90 >50,000 hours

MOUNTING

5 Year Warranty

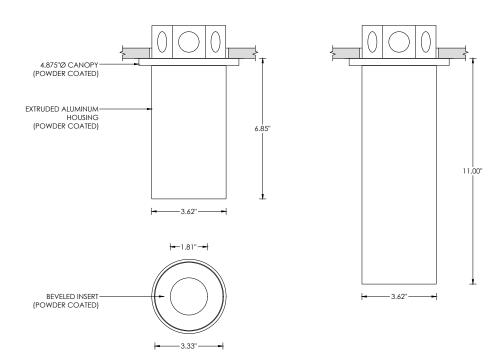
All hardware included for mounting to 4" octagonal junction box Conduit feed cut-out canopy option designed to mount to 4" octagonal junction box

Twist and lock mechanism



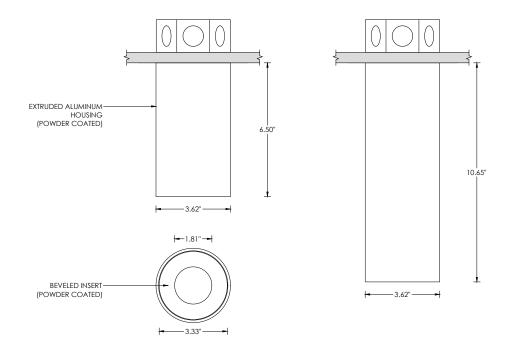
RECESSED 4" OCTAGONAL JUNCTION BOX BY OTHERS

STANDARD CANOPY MOUNT



RECESSED 4" OCTAGONAL JUNCTION BOX BY OTHERS

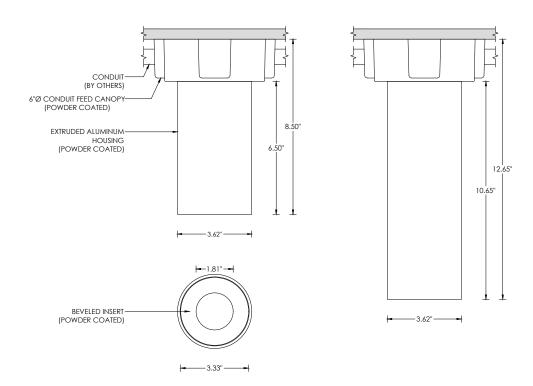
SEAMLESS CANOPY MOUNT (FXC OPTION) FOR NEW CONSTRUCTION ONLY





SURFACE 4" OCTAGONAL X 1.5" DEEP JUNCTION BOX BY OTHERS

CONDUIT FEED CANOPY MOUNT (CFX OPTION)



CONDUIT FEED CANOPY MOUNTING OPTIONS

