


# 3G-SDL33SF

3.3" SURFACE DOWNLIGHT 7" AND 11" HEIGHT

3.3" high performance downlight surface mounts
Companion to 3G-DL33S series downlight family
Extruded aluminum housing with powder coated finish
Twist and lock construction and no visible hardware
Regressed LED source for enhanced glare control
Lumen range up to 2200lm (80+, 90+, and 97+ CRI options)
1% dimming standard with several integral driver options



PROJECT:	TYPE:			
CATALOG#:	DATE:		QTY:	

CAT. NO	FIXTURE HEIGHT	LUMEN OUTPUT	CRI	COLOR TEMP	BEAM ANGLE
3G-SDL33SF	<b>7H -</b> 7" HEIGHT *	<b>10 -</b> 1000 LUMENS	<b>S80 -</b> 80+ CRI <sup>1</sup>	<b>27K -</b> 2700K	<b>20D -</b> 20°
	<b>11H -</b> 11" HEIGHT	<b>15 -</b> 1500 LUMENS	<b>H90 -</b> 90+ CRI	<b>30K -</b> 3000K	<b>40D -</b> 40°
		<b>22 -</b> 2200 LUMENS	<b>H97 -</b> 97+ CRI <sup>1</sup>	<b>35K -</b> 3500K	<b>60D -</b> 60°
				<b>40K -</b> 4000K	<b>90D -</b> 90°
	*7H available up to 1500Im with integral driver (DIM & LE options). Select remote driver option for higher lumen outputs				

VOLTAGE	DRIVER	HOUSING FINISH	INSERT FINISH
<b>UNV -</b> 120/277V	<b>DIM -</b> 0-10V (100-1%)	WH - WHITE	WI - WHITE
<b>120 -</b> 120V	LE - PHASE DIM <sup>3</sup>	BK - BLACK	BI - BLACK
<b>347 -</b> 347V <sup>2</sup>	(TRIAC/ELV, 100-1%)	SV - SILVER	SI - SILVER
	<b>D01</b> - 0-10V (100-0.1%)	CF - CUSTOM RAL COLOR	CI - CUSTOM RAL COLOR
	DALI - DALI (100-1%) 4		
	DHL2 - LUTRON HI-LUME (1% ECOSYSTEM)		
	<b>DMX -</b> DMX (100-0%)		
	<b>RDIM -</b> REMOTE 0-10 (100-1%)		
	RLE - REMOTE PHASE (TRIAC/ELV, 100-1%)		
*Not available with 7H model	Remote drivers supplied with enclosure		

## **OPTIONS**

- LS LINEAR SPREAD LENS
- **SB** SANDBLASTED LENS
- **SF** SOFTENING LENS (SUPPLIED STANDARD)

EMR - EMERGENCY BATTERY (REMOTE) 6

Maximum 1 optical accessory Not available with 90D reflector option

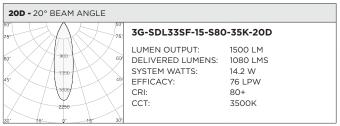
- ${\bf 1}~$  S80 not available in 27K. H97 available in 30K and 35K as standard
- ${\bf 2}\ \ {\bf 347}\ {\bf available}\ {\bf in}\ "{\bf DIM}"\ {\bf 0-10V}\ {\bf and}\ "{\bf RDIM}"\ {\bf 0-10V}\ {\bf only}\ ({\bf 100-1\%}).\ {\bf Not}\ {\bf available}\ {\bf with}\ {\bf 7H}\ {\bf model}$
- 3 Phase dimming options available in 120V only
- 4 DALI-2 (Type 6) provided as standard. Consult factory for DALI Type 8 option
- 5 Emergency battery installed remotely by others. Not accessible through the inside of the fixture

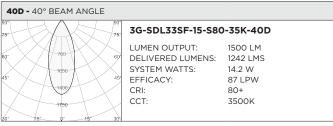


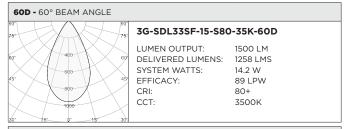
## BASED ON 60° BEAM ANGLE AND 3500K SOURCE WITH SOFTENING LENS

LUMEN OUTPUT	80+ CRI			90+ CRI			97+ CRI		
	DELIVERED LUMENS	SYSTEM WATTS	EFFICACY (LPW)	DELIVERED LUMENS	SYSTEM WATTS	EFFICACY (LPW)	DELIVERED LUMENS	SYSTEM WATTS	EFFICACY (LPW)
1000LMs	925	10.4	89	814	10.4	78	759	10.4	73
1500LMs	1258	14.2	89	1107	14.2	78	1031	14.2	73
2200LMs*	1832	22.5	81	1612	22.5	72	1502	22.5	67

LUMEN OUTPUT MULTIPLIER: 27K=0.94, 30K=0.97, 35K=1.00, 40K=1.01
\*FOR 7" MODEL (7H) WITH INTEGRAL DRIVER AND 2200LM OPTION, USE A MULTIPLER OF 0.91









## **HOUSING**

Extruded aluminum housing with powder coated finish Twist and lock construction with no visible hardware

## **BEVELED INSERT**

3.3" aperture with regressed LED source for enhanced glare control Cast aluminum insert with matte powder coated finish

#### **OPTICS**

Proprietary anodized, aluminum reflectors are field replaceable (20° reflector not interchangeable)

Available in 20°, 40°, 60° and 90°

## **LISTING**

ETL listed and conforms to UL1598 standard. Certified to CSA22.2 No.250.0. Rated for indoor dry or damp locations

#### **WARRANTY**

5 Year Warranty on LED and drivers

Manufacturer 1 Year Warranty for defects in material and workmanship under normal use

Ambient temperature at fixture should not exceed 25°C

## **ELECTRICAL**

Standard 0-10V, constant current drivers with 100-1% dimming range and >0.9 power factor

120V Forward Phase/Reverse Phase driver option with 100-1% dimming range Standard 120/277V universal voltage with several driver options

All drivers are integral and easily accessible through luminaire aperture 7" models include 0-10V drivers that operate only with dimmers that sink current (not designed for source current)

Compatible 0-10V dimmers for all 7" height models listed below:

Lutron NFTV, Lutron DVTV , Lutron DVSTV, Lutron VIVE RMJS-8TN, Leviton IP710-DLZ, Philips SR1200ZTUNV, Cooper SF10P

## **LED SYSTEM**

Citizen LED module (field replaceable)
Color consistency <2 SDCM
Standard (80+ CRI). Optional (90+ and 97+ CRI)
Available in 27K, 30K, 35K, and 40K
L90 >50,000 hours
5 Year Warranty

## MOUNTING

All hardware included for mounting to 4" octagonal junction box Conduit feed cut-out canopy option designed to mount to 4" octagonal junction box

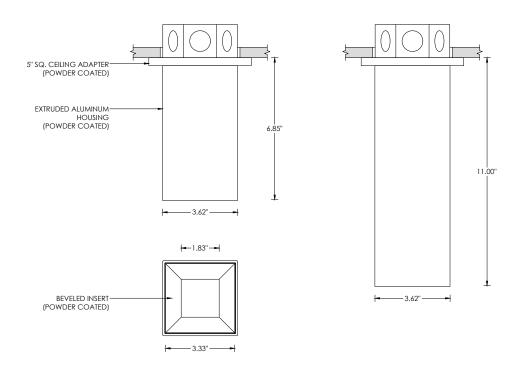
Seamless canopy option designed to mount to  $4\ensuremath{\text{"}}$  octagonal junction box for new construction only

Twist and lock mechanism



## **RECESSED 4" OCTAGONAL JUNCTION BOX BY OTHERS**

STANDARD CANOPY MOUNT



## **RECESSED 4" OCTAGONAL JUNCTION BOX BY OTHERS**

SEAMLESS CANOPY MOUNT (FXC OPTION) FOR NEW CONSTRUCTION ONLY

