

3G-PDZ33R

3.3" ZOIE CYLINDER 7" AND 11" HEIGHT

3.3" diameter high performance Zoie cylinder Companion to 3G-DZ33R Round Zoie Downlight Regressed LED source provides maximum visual comfort, UGR <10 High gloss black or white louvers with proprietary optics and no glare Extruded aluminum housing with powder coated finish Lumen range from 700Im to 2000Im (80+ and 90+ CRI options) 100-1% dimming range standard with integral driver options



PROJECT:						ТҮРЕ:		
CATALOG#:					DATE:		QTY:	
CAT. NO	FIXTURE HEIGHT		LUMEN OUTPUT (DELIVERED LUMENS)		CRI		COLOR TEMP	
3G-PDZ33R			07 - 700 LUMENS 10 - 1000 LUMENS 15 - 1500 LUMENS 20 - 2000 LUMENS ¹		S80 - 80+ CRI H90 - 90+ CRI		27K - 2700K ² 30K - 3000K 35K - 3500K 40K - 4000K ²	
*7H up to 1500lm *7H up to 1000lm (DIM driver only)		m (90+CRI)						
BEAM ANGLE	VOLTAGE	DRIVER			HOUSING FINISH		LOUVER FINISH	
20D - 20° 40D - 40° 60D - 60°	UNV - 120/277V 347 - 347V ³		DIM - 0-10V (100-1%) DO1 - 0-10V (100-0.1%) DALI - DALI (100-1%) ⁴ DHL2 - LUTRON HI-LUME (1% ECOSYSTEM) DMX - DMX (100-0%) * *DMX driver only available with rigid stem suspension		BK - BLAC WH - WHIT SV - SILVE	E	BLV - BLACK WLV - WHITE	
CANOPY SUSPENSI		SUSPENSIC	ON TYPE SUSPENSION LENGTH			OPTIONS		
WCN - WHITE (STANDARD) BCN - BLACK SCN - SILVER CFW - WHITE CONDUIT FEED CANOPY CFB - BLACK CONDUIT FEED CANOPY CFS - SILVER CONDUIT FEED CANOPY		WC - WHITE CABLE BC - BLACK CABLE RSW - WHITE RIGID STEM RSB - BLACK RIGID STEM RSS - SILVER RIGID STEM		C60 - 60" CABLE C120 - 120" CABLE S48 - 48" STEM S96 - 96" STEM		EMR - EMERGENCY BATTERY ⁵ (REMOTE)		

1 2000lm not available with 90CRI

2 2700K only available in 90CRI and 4000K only available in 80CRI

3 347 available in "DIM" 0-10V only (100-1%). Not available with 7" height


4 DALI-2 (Type 6) provided as standard. Consult factory for DALI Type 8 option

5 Emergency battery installed remotely by others. Not accessible through the inside of the fixture

BASED ON 40° BEAM ANGLE, 80CRI AND 3000K SOURCE

	80+ CRI		90+ CRI			
DELIVERED LUMENS	SYSTEM WATTS	EFFICACY (LPW)	DELIVERED LUMENS	SYSTEM WATTS	EFFICACY (LPW)	
700	5.7	123	700	7.1	99	
1000	8.5	117	1000	10.1	99	
1500	13.1	115	1500	15.7	96	
2000	18.2	110	2000	21.9	91	

LUMEN OUTPUT MULTIPLIER FOR 80CRI: 27K=N/A, 30K=1.00, 35K=0.98, 40K=1.06 LUMEN OUTPUT MULTIPLIER FOR 90CRI: 27K=0.80, 30K=0.85, 35K=0.86, 40K=N/A



60D - 60° BEAM ANGLE 75° 3G-PDZ33R-15-S80-30K-60D 60° DELIVERED LUMENS: 60° 10060 45° 10060 45° 1500 LM 50° 1500 LM 60° 1500 LM CCT: 3000K

HOUSING

Extruded aluminum housing with powder coated finish

OPTICS

3.3" aperture with regressed LED source for maximum visual comfort High gloss black or white louvers with proprietary optics and no glare Polycarbonate multi-faceted reflectors Available in 20°, 40° and 60° UGR <10

LISTING

ETL listed and conforms to UL1598 standard. Certified to CSA22.2 No.250.0. Rated for indoor locations

WARRANTY

5 Year Warranty on LED and drivers Manufacturer 1 Year Warranty for defects in material and workmanship under normal use Ambient temperature at fixture should not exceed 25°C

ELECTRICAL

Standard 0-10V, constant current drivers with 100-1% dimming range and >0.9 power factor

Standard 120/277V universal voltage with several driver options All drivers are integral and easily accessible through luminaire aperture 7" models include 0-10V drivers that operate only with dimmers that sink current (not designed for source current)

Compatible 0-10V dimmers for all 7" height models listed below: Lutron NFTV, Lutron DVTV , Lutron DVSTV, Lutron VIVE RMJS-8TN, Leviton IP710-DLZ, Philips SR1200ZTUNV, Cooper SF10P

LED SYSTEM

Osram LED source Color consistency <2 SDCM 80+ and 90+ CRI Available in 27K, 30K, 35K, and 40K L90 >60,000 hours 5 year warranty

MOUNTING

1/2" diameter rigid stem option with sloped ceiling adapter (field cuttable) Standard, 18-gauge, 5 conductor single circuit braided power feed (black and white finish)

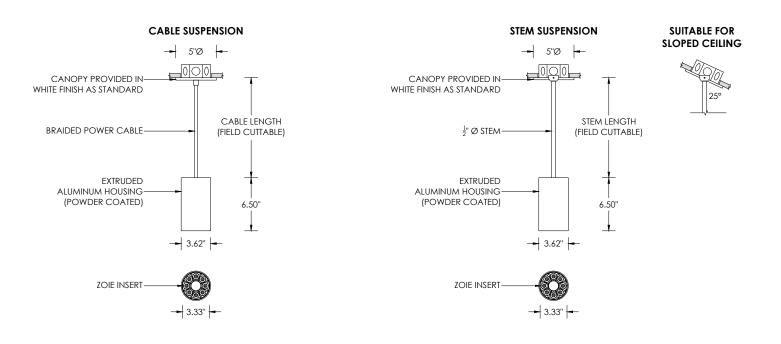
All hardware included for mounting to 4" octagonal junction box Canopy provided in white finish as standard

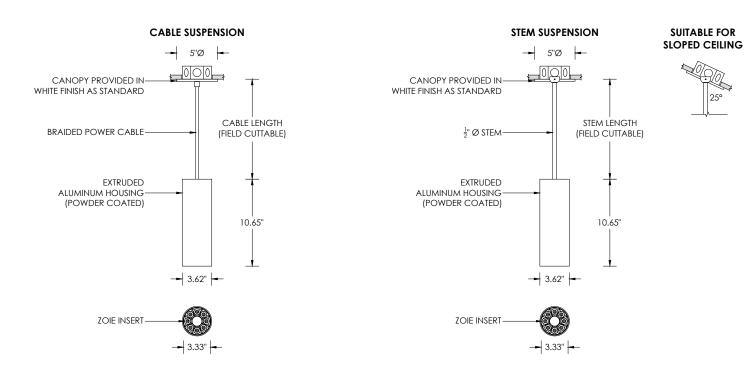
Conduit feed cut-out canopy option designed to mount to 4" octagonal junction box



RECESSED 4" OCTAGONAL JUNCTION BOX BY OTHERS

STANDARD CANOPY MOUNT



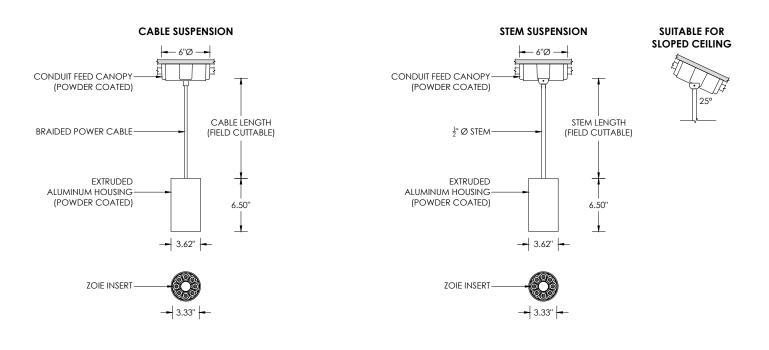


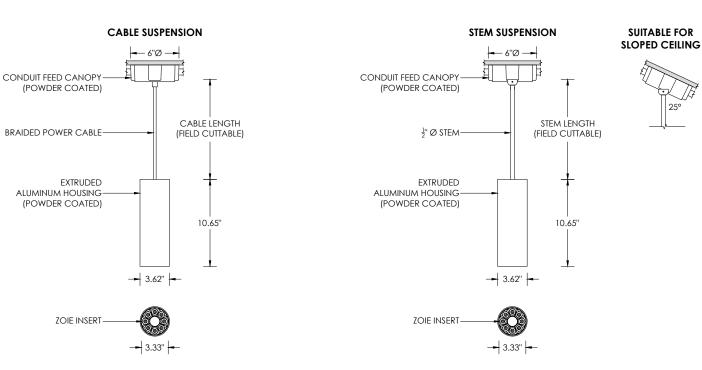
www.3GLIGHTING.com | P: 905-850-2305 TF: 888-448-0440



SURFACE 4" OCTAGONAL X 1.5" DEEP JUNCTION BOX BY OTHERS

CONDUIT FEED CANOPY MOUNT (CFX OPTION)







CONDUIT FEED CANOPY MOUNTING OPTIONS

