

3G-PCL45RM5

4.5" DIAMETER ADJUSTABLE CYLINDER PENDANT MOUNTED

4.5" diameter high performance adjustable cylinder

Companion to 3G's Madison product family

Machined aluminum double gimbal. Adjustable and lockable

1.95" Regressed LED source for enhanced glare control

Extruded aluminum housing with powder coated finish

Twist and lock construction and no visible hardware

Regressed LED source for enhanced glare control

Lumen range of 1000lm to 2200lm (80+, 90+, and 97+ CRI options)

1% dimming standard with several integral driver options



| 1% dimming standard with several integral driver options | | | | | | | | | |
|---|--|--|---|---|--|---|--|--|--|
| ORDERING INFORMATION | | | | | | | | | |
| PROJECT: | | | | | | TYPE: | | | |
| CATALOG #: | | | | DATE: | | | | | |
| CAT. NO LUMEN OUTPUT | | TPUT | CRI | COLOR TEMP | BEAM ANGLE | | VOLTAGE | | |
| 3G-PCL45RM5 | 10 - 1000 LUMENS 15 - 1500 LUMENS 22 - 2200 LUMENS | | S80 - 80+ CRI H90 - 90+ CRI H97 - 97+ CRI ¹ | 27K - 2700K 30K - 3000K 35K - 3500K 40K - 4000K | 20D - 20° 40D - 40° 60D - 60° 90D - 90° * * 90D reflector supplied standard with lens | | UNV - 120/277V 120 - 120V 347 - 347V (0-10V ONLY) | | |
| DRIVER | | CYLINDER & INSERT FINISH | | GIMBAL FINISH | | CANOPY FINISH | | | |
| DIM - 0-10V (STANDARD 100-1%) LE - PHASE DIMMING ² (TRIAC/ELV, 100-1%) LTEA - LUTRON HI-LUME LTEA ² (FWD PHASE, 100-1%) DO1 - 0-10V (eldoLED, 100-0.1%) DALI - DALI (eldoLED, 100-1%) ³ DHL2 - LUTRON HI-LUME LDE1 (1% ECOSYSTEM) DMX - DMX (eldoLED, 100-0%) | | WH - WHITE (STANDARD) BK - BLACK SV - SILVER CF - CUSTOM RAL COLOR | | NG - NATURAL (STANDARD) BG - BLACK WG - WHITE | | WCN - WHITE (STANDARD) BCN - BLACK SCN - SILVER | | | |
| SUSPENSION TYPE | | SUSPENSION LENGTH OPTI | | OPTIONS | | | | | |
| WC - WHITE CABLE BC - BLACK CABLE CC - CLEAR CABLE RSW- WHITE RIGID STEM RSB - BLACK RIGID STEM RSS - SILVER RIGID STEM RSC - CUSTOM RAL STEM | | C60 - 60" CABLE C120 - 120" CABLE S48 - 48" STEM S96 - 96" STEM | | HXB50 - BLACK HEXCELL LOUVER LS50 - LINEAR SPREAD SB50 - SANDBLASTED LENS SF50 - SOFTENING LENS | | | | | |
| | | All suspension | n options are field cuttable | Maximum 2 optical accessories See optical accessories page for more options | | | | | |

^{1 97+} CRI available in 30K and 35K as standard

² Phase dimming options available in 120V only

³ DALI-2 (Type 6) provided as standard. Please consult factory for DALI (Type 8) options



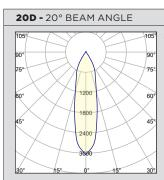
4.5" DIAMETER ADJUSTABLE CYLINDER PENDANT MOUNTED

PERFORMANCE CHART BASED ON 60° BEAM AND 3000K SOURCE

| | 80+ CRI | | | 90+ CRI | | | 97+ CRI | | |
|--------------|---------------------|-----------------|-------------------|---------------------|-----------------|-------------------|---------------------|-----------------|-------------------|
| LUMEN OUTPUT | DELIVERED LUMENS | SYSTEM WATTS | EFFICACY (LPW) | DELIVERED LUMENS | SYSTEM WATTS | EFFICACY (LPW) | DELIVERED LUMENS | SYSTEM WATTS | EFFICACY (LPW) |
| 1000LMs | 1015 | 10.2 | 100 | 893 | 10.2 | 88 | 833 | 10.0 | 82 |
| 1500LMs | 1400 | 13.9 | 101 | 1232 | 13.9 | 89 | 1148 | 13.9 | 83 |
| 2200LMs | 2194 | 22.0 | 100 | 1931 | 22.0 | 88 | 1799 | 22.0 | 82 |

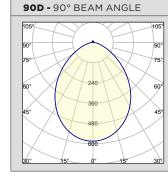
| | ССТ | Multiplier | |
|--------------|-------|------------|--|
| LUMEN OUTPUT | 2700K | 0.94 | |
| ADJUSTMENT | 3000K | 0.97 | |
| FACTORS | 3500K | 1.00 | |
| | 4000K | 1.01 | |

PHOTOMETRY



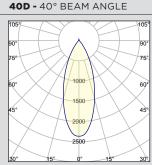
3G-PCL45RM5-15-S80-35K-20D

LUMEN OUTPUT: 1500LMs
DELIVERED LUMENS: 1122LMs
SYSTEM WATTS: 13.9W
EFFICACY: 79LPW
CRI: 80+
CCT: 3500K



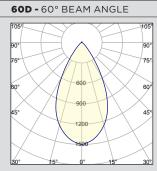
3G-PCL45RM5-15-S80-35K-90D

LUMEN OUTPUT: 1500LMs
DELIVERED LUMENS: 1324LMs
SYSTEM WATTS: 13.9W
EFFICACY: 93LPW
CRI: 80+
CCT: 3500K



3G-PCL45RM5-15-S80-35K-40D

LUMEN OUTPUT: 1500LMs
DELIVERED LUMENS: 1343LMs
SYSTEM WATTS: 13.9W
EFFICACY: 97LPW
CRI: 80+
CCT: 3500K



3G-PCL45RM5-15-S80-35K-60D

LUMEN OUTPUT: 1500LMs
DELIVERED LUMENS: 1400LMs
SYSTEM WATTS: 13.9W
EFFICACY: 101LPW
CRI: 80+
CCT: 3500K



4.5" DIAMETER ADJUSTABLE CYLINDER PENDANT MOUNTED

TECHNICAL

HOUSING

Extruded aluminum housing with powder coated finish

Twist and lock construction with no visible hardware

BEVELED INSERT

4.5" machined aluminum trim insert feature 3G's Mini Madison double gimbal

Solid aluminum 50mm double gimbal with dual axis adjustability (35°x35°)

Each double gimbal can be locked in place

OPTICS

Regressed LED source for enhanced glare control

Proprietary anodized, aluminum reflectors are field replaceable (20° reflector not interchangeable)

Available in 20°, 40°, 60° and 90°

ELECTRICAL

Standard 0-10V, constant current drivers with 100-1% dimming range and >0.9 power factor

Standard 120/277V universal voltage drivers. Optional 347V, 0-10V drivers

120V Forward Phase/Reverse Phase driver option with 100-1% dimming range

eldoLED 0-10V driver option available with 100-0.01% dimming range

eldoLED DALI and Lutron EcoSystem driver options available with 100-1% dimming range

DMX driver option available with 100-0% dimming range

All drivers are integral and easily accessible through fixture aperture

LED SYSTEM

Citizen LED module (field replaceable)

Color consistency <2 SDCM

Standard (80+ CRI). Optional (90+ and 97+ CRI)

Available in 27K, 30K, 35K, and 40K

L90 >50,000 hours

5 Year Warranty

MOUNTING

1/2" diameter rigid stem option with sloped ceiling adapter (field cuttable)

Adjustable aircraft cable option with power cable

All hardware included for mounting to 4" octagonal junction box

Canopy provided in white finish as standard

LISTING

ETL listed and tested to UL standards. Suitable for dry and damp locations

WARRANTY

5 Year Warranty on LED and drivers

Manufacturer 1 Year Warranty for defects in material and workmanship under normal use

Ambient temperature at fixture should not exceed 25°C



4.5" DIAMETER ADJUSTABLE CYLINDER PENDANT MOUNTED

DRAWINGS AND DIMENSIONS

