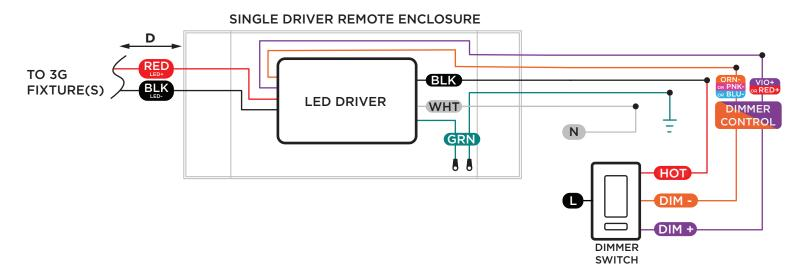


NOTES:

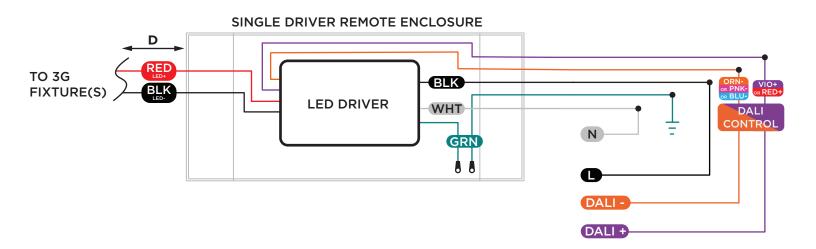
Max Remote Driver Distance - D 12AWG - 100ft 14AWG - 50ft

REMOTE DIMMING WIRING DIAGRAM - DIM/D01

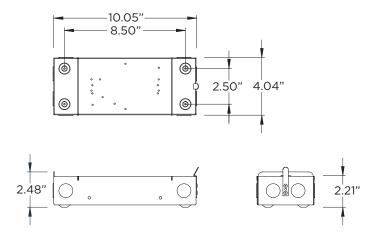
0-10V DIMMING



REMOTE DIMMING WIRING DIAGRAM - DALI/DHL2





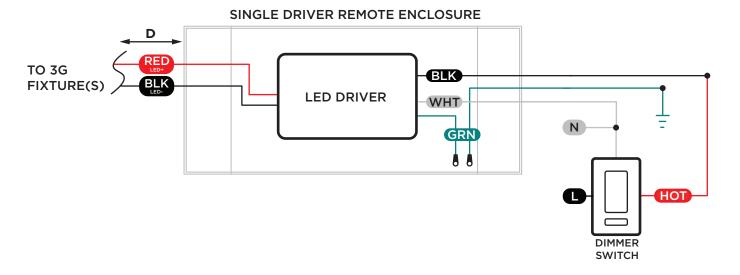


NOTES:

Max Remote Driver Distance - D 12AWG - 100ft 14AWG - 50ft

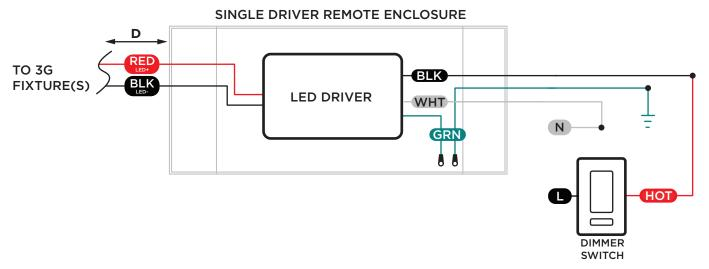
REMOTE DIMMING WIRING DIAGRAM - LE

120V REVERSE PHASE DIMMING



REMOTE DIMMING WIRING DIAGRAM - LE

120V FORWARD PHASE DIMMING





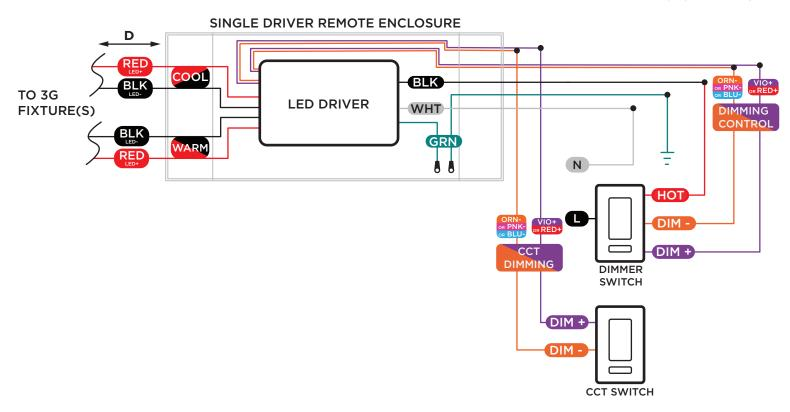
2.48"

NOTES:

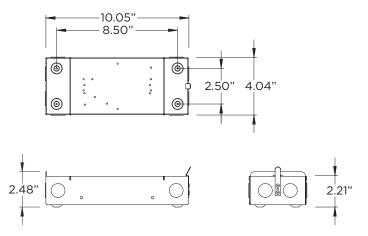
Max Remote Driver Distance - D 12AWG - 100ft 14AWG - 50ft

REMOTE DIMMING WIRING DIAGRAM - TUNABLE WHITE - D01

0-10V DIMMING







NOTES:

Stub Length - S Cannot exceed 3"

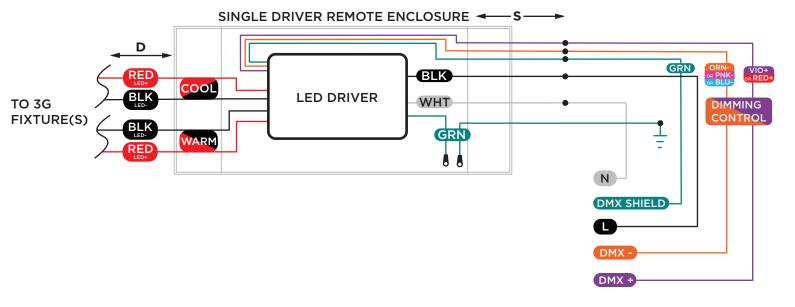
Max Remote Driver Distance - D 12AWG - 100ft 14AWG - 50ft

The DMX Standard allows up to 32 "unit loads" on each bus.

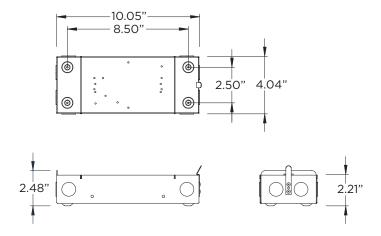
If additional drivers are needed on the bus, then a repeater or signal booster is necessary

REMOTE DIMMING WIRING DIAGRAM - TUNABLE WHITE - D01 - DMX

0-10V DIMMING







NOTES:

Stub Length - S
Cannot exceed 3"

Max Remote Driver Distance - D 12AWG - 100ft 14AWG - 50ft

The DMX Standard allows up to 32 "unit loads" on each bus.

If additional drivers are needed on the bus, then a repeater or signal booster is necessary

REMOTE DIMMING WIRING DIAGRAM - DMX

