


3G-SMZ12

12" ZOIE SURFACE MOUNT

12" linear surface mount with narrow 1.14" aperture and extruded aluminum housing Regressed LED source with enhanced glare control and UGR <16 Standard 90+ CRI LED system with performance up to 104 LPW Delivered lumen range up to 1000Im at 90+ CRI 15° to 55° beam angle options suitable for various applications Matte black and matte white multi faceted louvers Companion to 3G's Zoie product family



PROJECT:				ТҮРЕ:	
CATALOG#:				DATE:	QTY:
		CD1			VOLTAGE
CAT. NO	LUMEN OUTPUT	CRI	COLOR TEMP	BEAM ANGLE	VOLTAGE
3G-SMZ12	10 - 1000 LUMENS	H90 - 90+ CRI	27K - 2700K	15D - 15°	UNV - 120/277V
	15 - 1500 LUMENS		30K - 3000K	35D - 35°	120 - 120V
	20 - 2000 LUMENS		35K - 3500K	55D - 55°	
	25 - 2500 LUMENS		40K - 4000K		
	All lumen outputs are delivered lumens at 90+ CRI				
DRIVER		HOUSING FINISH	LOUVER FINISH]	
DIM - 0-10V (100-1%)		WH- WHITE	WLV - WHITE		
LE - PHASE DIM (TRIAC/ELV, 100-1%) ¹		BK - BLACK	BLV - BLACK		
RD01 - 0-10V (100-0.1%)		SV - SILVER			
RDALI - REMOTE DALI (100-1%) ²					
RDMX - REMOTE DMX (100-0%)					
RDHL2 - REMOTE LUTRON (100-0%)					

1 Phase dimming option available in 120V only

2 DALI-2 (Type 6) provided as standard. Please consult factory for DALI (Type 8) options

PERFORMANCE | TECHNICAL

PERFORMANCE

LUMEN OUTPUT	DELIVERED LUMENS	SYSTEM WATTS	EFFICACY (LPW)
1000	1000	8.8	114
1500	1500	13.3	112
2000	2000	19.4	103
2500	2500	24.7	101

BASED ON 90+ CRI, 3500K, 35D OPTIC

Lumen output and actual wattage may vary +/- 5%

HOUSING

Extruded aluminum housing with narrow 1.5" aperture Machined aluminum end caps

Standard polyester powder coated housing finish available in matte white, black, and silver

OPTICS

Proprietary multi-faceted reflectors with UGR <16 Beam angles available in 15°, 35°, and 55° 1.14" apertures with enhanced glare control Matte black or matte white faceted louver finish

ELECTRICAL

Standard 0-10V, constant current drivers 100-1% dimming range and >0.9 power factor 120V Forward Phase/Reverse Phase driver option (100-1%) Integral and remote driver options available Integral driver options easily accessible through luminaire aperture

MULTIPLIERS

BEAM ANGLE		
15D	0.94	
35D	1.00	
55D	0.80	
55D	0.80	

COLOR TEMP		
2700K	0.94	
3000K	0.97	
3500K	1.00	
4000K	1.07	

LED SYSTEM

Standard 90+ CRI, <2 SDCM Available in 27K, 30K, 35K, and 40K L90 > 60,000 hours

MOUNTING

Suitable for surface mounted applications Suitable for drywall, concrete, wood, grid ceiling, and other architectural ceilings Fixture mounts to a standard, 2" x 4" slotted junction box (by others) Fixture suspended via 1/4"-20 threaded rod (by others) Universal mounting kits provided for various ceiling types

LISTING

ETL listed and conforms to UL1598 standard Certified to CSA22.2 NO.250.0. Rated for dry locations

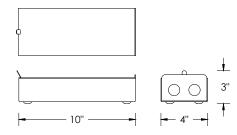
WARRANTY

5 year limited warranty LED system rated for operation in ambient environments up to 25°C

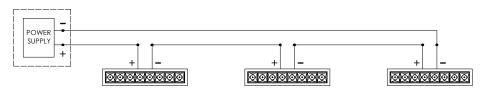
REMOTE DRIVER OPTIONS

3G DRIVER CODE	DIMMING METHOD	DIMMING RANGE	VOLTAGE	MAX. DISTANCE	NUMBER OF 3G-RMZ8
RD01	0-10V	100-0.1%	120-277V	100ft (12AWG)	1 to 2
RDALI	DALI	100-1%	120-277V	100ft (12AWG)	1 to 2
RDMX	DMX	100-0.1%	120-277V	100ft (12AWG)	1 to 2
RDHL2	LUTRON ECOSYSTEM	100-0.1%	120-277V	100ft (12AWG)	1

REMOTE DRIVER ENCLOSURE

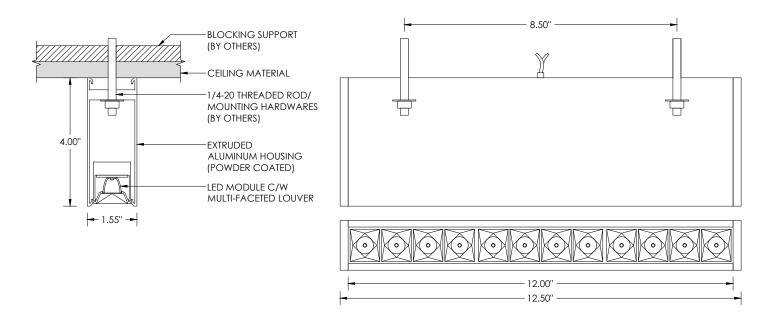


WIRING DIAGRAM




Multiple Zoie fixtures must be connected in series





BEAM ANGLE



MOUNTING DETAILS

