

# **3G-PHA-D45**

HEXAGON ACOUSTIC PENDANT 4.5" ROUND FIXED DOWNLIGHT

Acoustic body fabricated in 1/2" thick acoustic felt Available in 24" and 36" with 20 color options 4.5" diameter trimless downlight integration Standard 95+ CRI LED system with performance up to 122 LPW Delivered lumen range up to 4000lm at 95+ CRI Companion to 3G-DL45 cylinder and downlight family Optional felt dust cover provides added acoustic value



PROJECT:	TYPE:		
CATALOG#:	DATE:	QTY:	

CAT. NO	FIXTURE SIZE ACOUSTIC BODY DOWNLIGHT INSERT		LUMEN OUTPUT	CRI		
3G-PHA-D45	<b>24 -</b> 24"	BXX - (SEE PAGE 2 FOR	WI - WHITE         10 - 1000 LUMENS           BI - BLACK         15 - 1500 LUMENS		<b>H95 -</b> 95+ CRI	
	<b>36 -</b> 36"	ALL COLORS)				
			SI - SILVER	<b>20 -</b> 2000 LUMENS		
				<b>25 -</b> 2500 LUMENS		
				<b>30 -</b> 3000 LUMENS		
				<b>40 -</b> 4000 LUMENS		
				All lumen outputs are delivered lumens at 95+ CRI		
COLOR TEMP	BEAM ANGLE	VOLTAGE	DRIVER		CABLE LENGTH	
<b>COLOR TEMP 27K -</b> 2700K	<b>BEAM ANGLE 10D -</b> 10° 1	VOLTAGE UNV - 120/277V	<b>DRIVER DIM</b> - 0-10V (100-1%)		<b>CABLE LENGTH 60" -</b> 60"	
				.C/ELV, 100-1%) <sup>3</sup>		
<b>27K -</b> 2700K	<b>10D -</b> 10° <sup>1</sup>	<b>UNV -</b> 120/277V	<b>DIM</b> - 0-10V (100-1%)	C/ELV, 100-1%) <sup>3</sup>	<b>60" -</b> 60"	
<b>27K -</b> 2700K <b>30K -</b> 3000K	<b>10D -</b> 10° 1 <b>20D -</b> 20°	UNV - 120/277V 120 - 120V	DIM - 0-10V (100-1%)  LE - PHASE DIM (TRIA	.C/ELV, 100-1%) <sup>3</sup>	<b>60" -</b> 60"	
<b>27K -</b> 2700K <b>30K -</b> 3000K <b>35K -</b> 3500K	10D - 10° 1 20D - 20° 40D - 40°	UNV - 120/277V 120 - 120V	DIM - 0-10V (100-1%)  LE - PHASE DIM (TRIA  D01 - 0-10V (100-0.1%)		<b>60" -</b> 60"	
<b>27K -</b> 2700K <b>30K -</b> 3000K <b>35K -</b> 3500K	10D - 10° 1 20D - 20° 40D - 40° 60D - 60°	UNV - 120/277V 120 - 120V	DIM - 0-10V (100-1%) LE - PHASE DIM (TRIA D01 - 0-10V (100-0.1%) DALI - DALI (100-1%) 4		<b>60" -</b> 60"	

### **OPTIONS**

SF - SOFTENING LENS (SUPPLIED STANDARD) 6


SB - SANDBLASTED LENS 6

JNR - JOINER KIT

ADC - ACOUSTIC DUST COVER

- 1 10D reflector available up to 2000lm
- 2 347 available in "DIM" 0-10V only (100-1%)
- 3 Phase dimming options available in 120V only
- 4 DALI-2 (Type 6) provided as standard. Please consult factory for DALI (Type 8) options
- ${f 5}$  4000lm not available with DMX driver option
- ${\bf 6}~$  90D reflector not available with softening lens and sandblasted lens





# **ACOUSTIC BODY COLORS**



**BSG** Steel gray



BAP Apple green



**BRG** Rhino gray



**BNG** Neon green



BCH Charcoal



BEG Emerald green



**BBK** Black



BYE Yellow



BSW Snow white



**BOR** Orange



BBE Beige



BRE



**BLM** Light marble



BGP Grape prune



**BAG** Ash gray



Admiral blue



BDM

BSB

Sky blue



Forest green

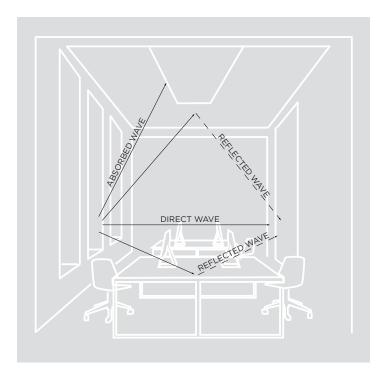


BTU Turquoise



### **SOUND WAVE IN A GIVEN SPACE**

When a sound wave is emitted from its source, it propels in all directions. The sound carries in a space unless it comes across an obstruction or an absorbing element such as carpeting, or upholstery. Harder materials will enable sound waves to reverberate in the space for a longer period of time. A sound can be direct like a face to face conversation and it can be reflected back from a hard surface.





#### **REVERBERATION**

The persistence of sound after it has been stopped due to multiple reflections from surfaces within a closed space



## **T60: REVERBERATION TIME**

The time it takes for a sound to decay by 60 dB once the source of sound has stopped. Reverberation time is the basic acoustical property of a room which depends only on its dimensions and the absorptive properties of its surfaces and contents. An acceptable value for class rooms and libraries ranges between 0.5-0.9 seconds. A suitable value for open offices and conference rooms ranges between 0.7 and 1.25 seconds



### **NRC - NOISE ABSORPTION COEFFICIENT**

The Noise Reduction Coefficient is a scalar representation of the amount of sound energy absorbed upon striking a particular surface. an NRC of 0 indicates perfect reflection. an NRC of 1 indicates perfect absorption. Higher number equals better performance.



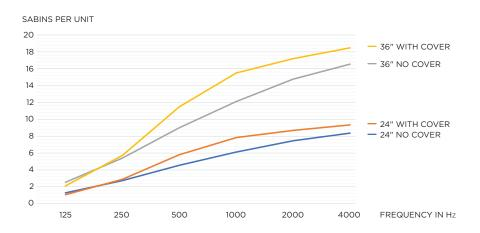
### SABIN

A unit of sound absorption based on one square foot of material. Products with higher Sabin values provide more sound absorption.

## **SABIN COUNT**

The sum total of the absorption coefficients in a room. Stronger NRC values will deliver higher Sabin counts.

## **ACOUSTIC PERFORMANCE**





### **OPTICS**

4.5" aperture with regressed LED source for maximum visual comfort Proprietary anodized, aluminum reflectors are field replaceable Downlight provided standard with softening lens

### **ACOUSTIC HOUSING**

Acoustic housing fabricated in 1/2" thick acoustic felt Optional felt dust cover provides added acoustic value Acoustic NRC value up to 0.9

Produced with recycled polyester fiber and +/- 60% from recycled water bottles

Material is 100% recyclable 0% VOC's

Fire rating ASTM E-84 Class A / CAN ULC S102

### **MOUNTING**

Adjustable aircraft cable suspension with locking fasteners Standard, 18-gauge, 5 conductor single circuit power feed (clear braided finish) All mounting canopies provided in white finish as standard Suitable for various architectural ceilings (see mounting details) Fixture weight: including cover: +/- 8.5 lbs (24"), +/- 12.5 lbs (36")

#### **LED SYSTEM**

Standard 95+ CRI Color consistency <2 SDCM Available in 27K, 30K, 35K, and 40K L90 > 50,000 hours

#### **ELECTRICAL**

Standard 0-10V, constant current drivers 100-1% dimming range and >0.9 power factor Standard 120/277V universal voltage with several driver options 120V Forward Phase/Reverse Phase driver option (100-1%) Integral drivers are easily accessible through luminaire aperture

#### LISTING

ETL listed and conforms to UL1598 standard Certified to CSA22.2 NO.250.0. Suitable for dry locations

#### WARRANTY

5 year limited warranty LED system rated for operation in ambient environments up to 25°C

## DOWNLIGHT PERFORMANCE

## DL45RF

LUMEN OUTPUT	DELIVERED LUMENS	SYSTEM WATTS	EFFICACY (LPW)
1000	1000	8.2	122
1500	1500	12.4	121
2000	2000	16.9	119
2500	2500	21.5	116
3000	3000	27.8	108
4000	4000	37.8	106

BASED ON 95+ CRI, 3500K, 20D OPTIC WITH SOFTENING LENS Lumen output and actual wattage may vary +/- 5%

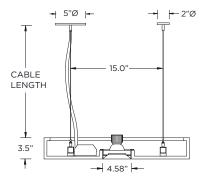
## **MULTIPLIERS**

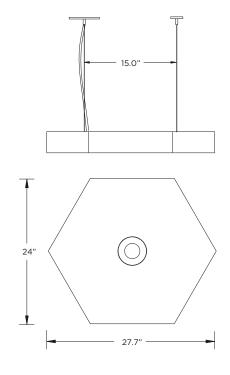
BEAM ANGLE			
10D	0.97		
20D	1.00		
40D	0.94		
60D	0.95		
90D	0.90		

COLOR TEMP			
2700K	0.98		
3000K	1.00		
3500K	1.00		
4000K	1.02		

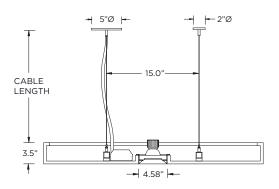


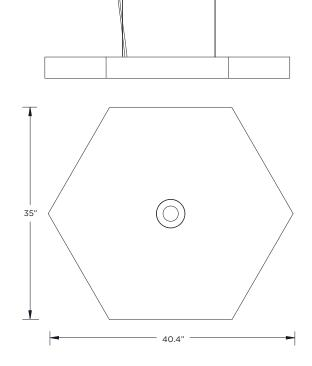
# 24" PENDANT





## **36" PENDANT**



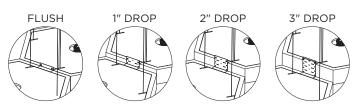


15.0" -





## **ADJUSTABLE TO 4 HEIGHT OPTIONS**



Optional Joiner kit can be installed to align multiple pendants Brackets attach to the top of each fixture with 4 different mounting positions Kits ordered separately and installed by others





Optional acoustic dust cover Made from 1/2" thick acoustic felt Provides enhanced acoustic value

### **MOUNTING DETAILS**

DRYWALL POWER FEED	DRYWALL NON POWER FEED
OCTAGON JUNCTION BOX (BY OTHERS)	
5"Ø	2"Ø

