

## 3G-WDL45RF

4.5" WALL CYLINDER DIRECT OR INDIRECT 7" AND 11" HEIGHT

4.5" high performance wall mounted downlight cylinder Standard 95+ CRI LED system with up to 118 LPW Delivered lumen range up to 2500lm at 95+ CRI Available with direct or indirect distribution Extruded aluminum housing with powder coated finish Regressed LED source for enhanced glare control Companion to 3G-DL45R series downlight family



**DIRECT - 7IN** 



**DIRECT - 11IN** 



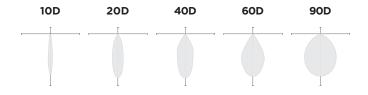
**INDIRECT -** 7IN



**INDIRECT - 11IN** 



**OPTICS** 

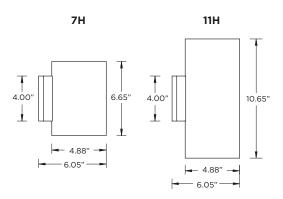


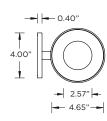
#### **PERFORMANCE**

LUMEN OUTPUT	DELIVERED LUMENS	SYSTEM WATTS	EFFICACY (LPW)
1000	1000	8.5	118
1500	1500	13.1	115
2000	2000	17.8	113
2500	2500	22.7	110

BASED ON 95+ CRI, 3500K, 20D OPTIC WITH SOFTENING LENS Lumen output and actual wattage may vary +/- 5%

#### **DIMENSIONS**







# **3G-WDL45RF** 4.5" WALL CYLINDER, DIRECT AND INDIRECT, 7" AND 11" HEIGHT

# **ORDERING INFORMATION**

PROJECT:	TYPE:		
CATALOG#:	DATE:	QTY:	

CAT. NO	DISTRIBUTION	FIXTURE HEIGHT	LUMEN OUTPUT (DELIVERED LUMENS	
3G-WDL45RF	<b>D</b> - DIRECT	<b>7H -</b> 7" HEIGHT *	10 - 1000 LUMENS	
	I - INDIRECT	<b>11H -</b> 11" HEIGHT	<b>15 -</b> 1500 LUMENS	
			<b>20 -</b> 2000 LUMENS	
			<b>25 -</b> 2500 LUMENS	
			All lumen outputs are delivered lumens	
		*7H available up to 2000lm (DIM & LE options)	at 95+ CRI	
CRI	COLOR TEMP	BEAM ANGLE	VOLTAGE	
<b>H95 -</b> 95+ CRI	<b>27K -</b> 2700K	<b>10D</b> - 10° <sup>1</sup>	<b>UNV -</b> 120/277V	
	<b>30K -</b> 3000K	<b>20D-</b> 20°	<b>120 -</b> 120V	
	<b>35K -</b> 3500K	<b>40D-</b> 40°	<b>347 -</b> 347V <sup>2</sup>	
	<b>40K-</b> 4000K	<b>60D-</b> 60°		
		<b>90D-</b> 90°		
		90D optic supplied with lens		
		Not available with other lens options		
DRIVER	HOUSING FINISH	INSERT FINISH	OPTIONS	
<b>DIM</b> - 0-10V (100-1%)	WH-WHITE	WI- WHITE	SF - SOFTENING LENS *	
LE - PHASE DIM 3	BK -BLACK	BI - BLACK	(SUPPLIED STANDARD)	
(TRIAC/ELV, 100-1%)	SV -SILVER	SI - SILVER	LS - LINEAR SPREAD LENS	
<b>D01</b> - 0-10V (100-0.1%)	CF - CUSTOM COLOR	CI - CUSTOM COLOR	<b>SB -</b> SANDBLASTED LENS	
<b>DALI -</b> DALI (100-1%) <sup>4</sup>				
DHL2 - LUTRON HI-LUME <sup>5</sup> (1% ECOSYSTEM)				
DMX - DMX (100-0%) 5				
			*Softening lens not provided with 90D optic Maximum 1 optical accessory	

- ${f 1}$  10D optic available up to 2000lm
- **2** 347 available in "DIM" 0-10V. Not available with 7H model
- **3** Phase dimming options available in 120V only
- ${\bf 4}\,$  DALI-2 (Type 6) provided as standard. Consult factory for DALI Type 8 option
- 5 DHL2, and DMX available with 11" model only

# **3G-WDL45RF** 4.5" WALL CYLINDER, DIRECT AND INDIRECT, 7" AND 11" HEIGHT

#### **PERFORMANCE**

LUMEN OUTPUT	DELIVERED LUMENS	SYSTEM WATTS	EFFICACY (LPW)
1000	1000	8.5	118
1500	1500	13.1	115
2000	2000	17.8	113
2500	2500	22.7	110

BASED ON 95+ CRI, 3500K, 20D OPTIC WITH SOFTENING LENS Lumen output and actual wattage may vary +/- 5%

#### **MULTIPLIERS**

BEAM ANGLE		
10D	0.97	
20D	1.00	
40D	0.94	
60D	0.95	
90D	0.90	

COLOR TEMP		
2700K	0.98	
3000K	1.00	
3500K	1.00	
4000K	1.02	

#### **HOUSING**

Extruded aluminum housing with powder coated finish

#### **BEVELED INSERT**

4.5" aperture with regressed LED source for enhanced glare control Cast aluminum insert with matte powder coated finish

### **OPTICS**

Proprietary anodized, aluminum reflectors Available in 10°, 20°, 40°, 60° and 90° Reflectors are field replaceable (10° reflector not interchangeable) Softening lens supplied standard

#### **LISTING**

ETL listed and conforms to UL1598 standard Certified to CSA22.2 NO.250.0. Rated for indoor dry or damp locations

## **WARRANTY**

5 year limited warranty

LED system rated for operation in ambient environments up to 25°C

#### **ELECTRICAL**

Standard 0-10V, constant current drivers with 100-1% dimming range and >0.9 power factor

Standard 120/277V universal voltage with several driver options Integral drivers are easily accessible through fixture aperture 7" models include 0-10V drivers that operate only with dimmers that sink current (not designed for source current) Compatible 0-10V dimmers for all 7" height models listed below: Lutron NFTV, Lutron DVTV , Lutron DVSTV, Lutron VIVE RMJS-8TN, Leviton IP710-DLZ, Philips SR1200ZTUNV, Cooper SF10P

#### **LED SYSTEM**

Standard 95+ CRI Color consistency <2 SDCM Available in 27K, 30K, 35K, and 40K L90 > 50,000 hours

### **MOUNTING**

Square machined aluminum canopy with powder coated finish Bracket and hardware mount to standard 4" octagonal junction box Fixture weight: +/- 4.25 lbs